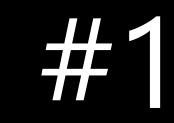
Poster Talks

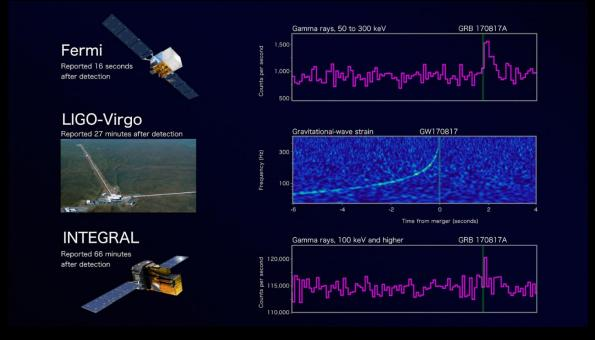
The preview session by the poster presenters today





Low luminous action in the sky: Are we ready?


Smaranika Banerjee on behalf of Daksha team



t = 1.7 sRequirement?An all sky GRBt = 0 smonitor with broadbandenergy range that cant = 1.7 sstay on alert all the time

https://heasarc.gsfc.nasa.gov/docs/objects/heapow/archive/transients/gw170817.html

Introducing Daksha



Courtesy : A. Balasubramanian

Pair of satellites for all-sky high energy transient monitoring purpose

PI: Dr. Varun Bhalerao, IIT Bombay, India







Yukawa International Seminar (YKIS) 2019, Black Holes and Neutron Stars with Gravitational Waves

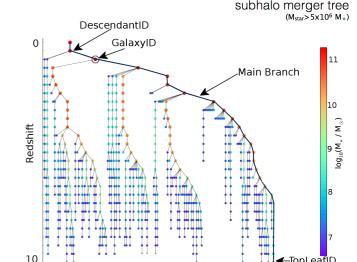


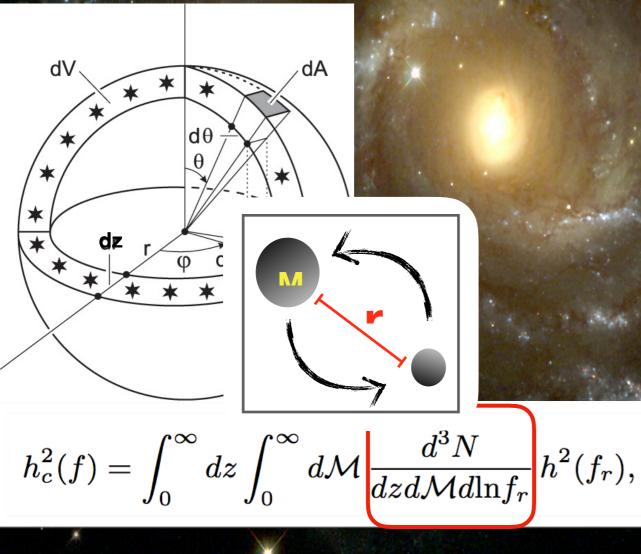
Co-evolution of super massive BH w. galaxies



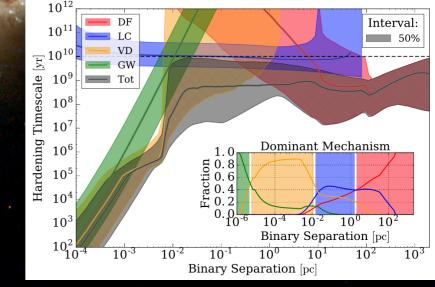
Stochastic GW background— isotropic/anisotropic

- Galaxies merger (above kpc) modelling
- BH merger (sub-kpc) dynamics modelling

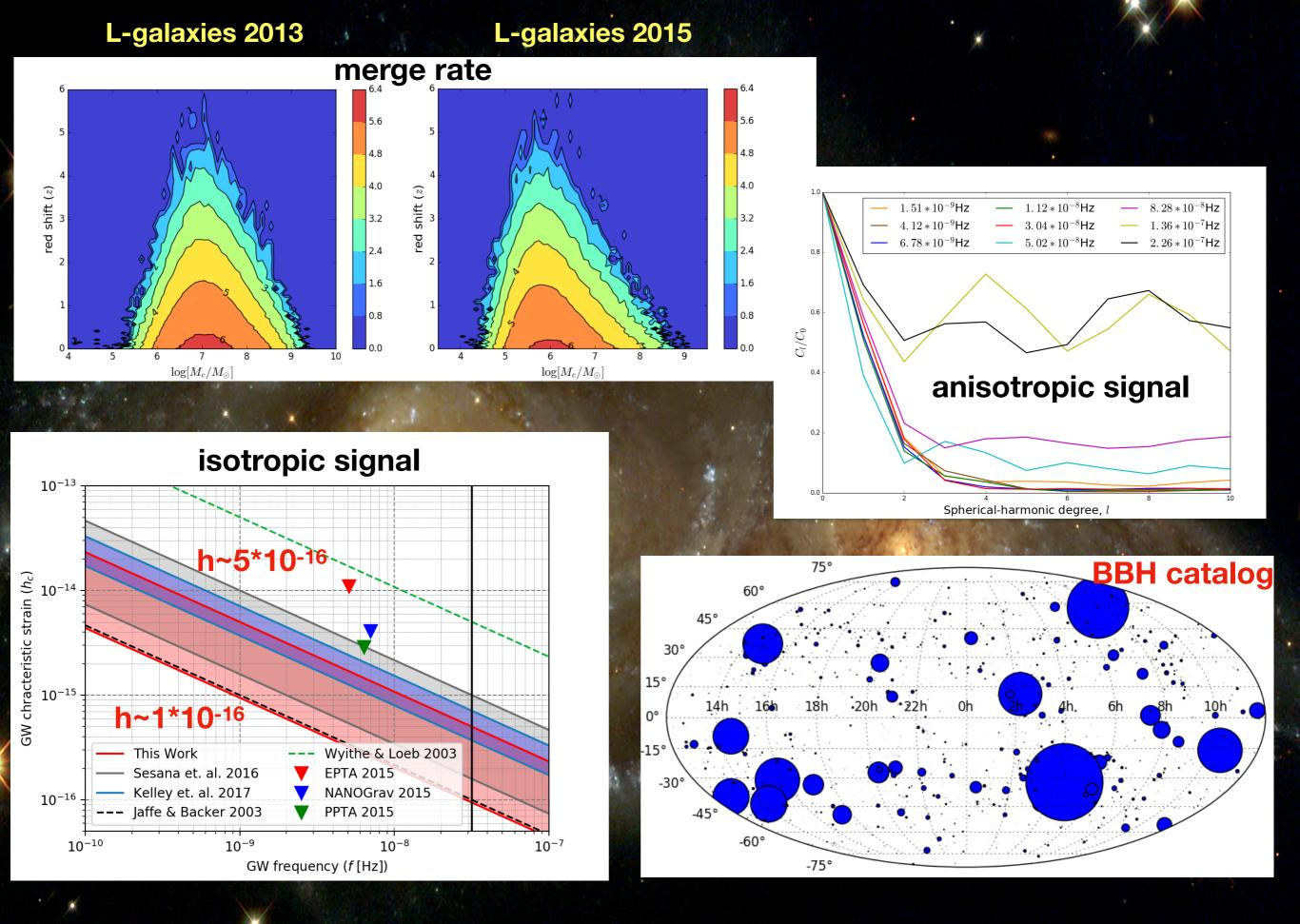








Qing Yang, BH, Xiao-Dong Li



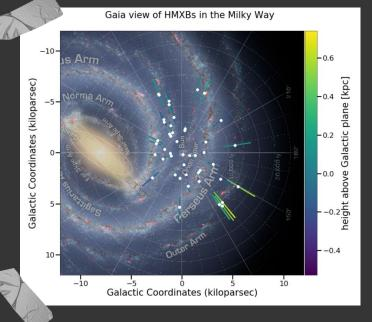
Mon.Not.Roy.Astron.Soc. 483 (2019) no.1, 503-513

Qing Yang, BH, Xiao-Dong Li



Exploring the GAIA view of High Mass X-ray Binaries

Federico García, Sylvain Chaty, Francis Fortin (CEA/AIM), E. Chassande-Mottin, E. Porter (APC France)



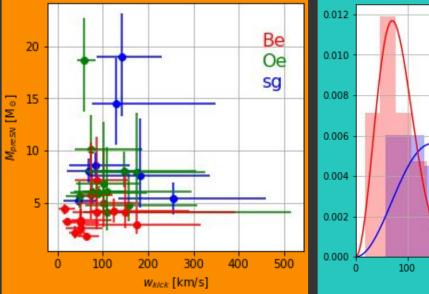
Tasks:

- **Produce an updated list of confirmed HMXBs** with their parameters, including orbital period, eccentricity, companion masses and radial velocities
- Cross-match with GAIA/DR2 data to estimate their distances and peculiar velocities \rightarrow We find excellent matches for 46 HMXBs: 3 BHs + 43 NSs
- Obtain peculiar systemic velocity of each HMXB, assuming a Galactic rotation model
- Build a model to infer binary properties before SN explosion and NS kick, assuming that peculiar systemic velocities and eccentricities are due to the SN
- Using a MCMC scheme we constrain the NS kick and the mass lost by the system during the SN explosion

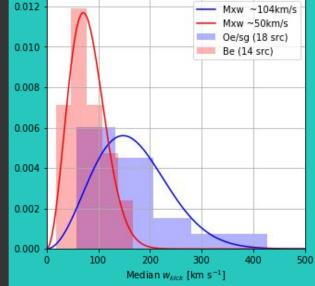
(Garcia et al. 2019 to be submitted soon)



We derive NS kicks and pre-SN masses for each HMXB subtype: Oe, sg, Be



Oe- and **sg-XB** show similar properties, with more massive progenitors and stronger kicks than **Be-XB**



NS kicks characterized by Maxwellian distrib. with <v>=50 km/s for Be and <v>=104 km/s for Oe/sg

NS kicks have a strong impact both on NS-NS & BH-NS populations and on their merger rates. Pre-SN masses are primordial to constrain binary evolution and SN models.




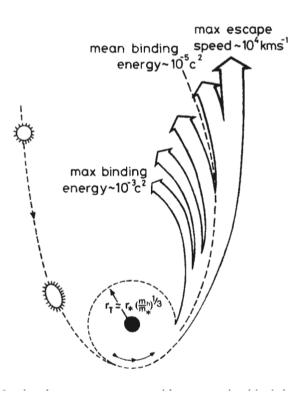
Interested? see our poster for more info!



Light Curve of Partial Tidal Disruption Events

Jin-Hong Chen & Rong-Feng Shen School of Physics and Astronomy, Sun Yat-Sen University





Rees, 1988

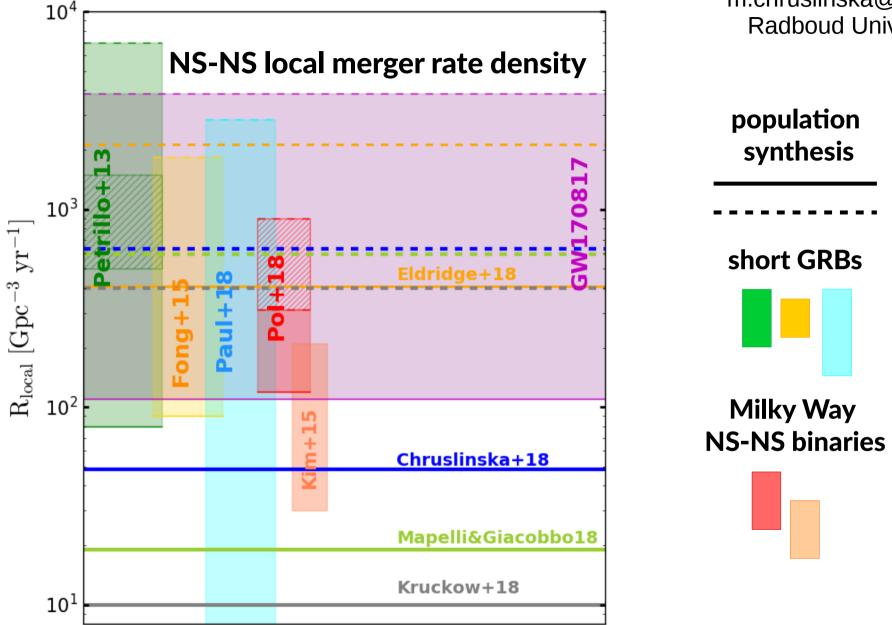
Light Curve of Partial Tidal Disruption Events **Jin-Hong Chen & Rong-Feng Shen** School of Physics and Astronomy, Sun Yat-Sen University Thinner debris stream 57.47 h 60 33.94 h 200 **Produce no outflow** 40 **Sub-Eddington accretion** $100 \cdot$ 20 **Radiate soft X-rays** 0. 0 -20-100-40R -200A0-60-200-100100 0 200-5050 0 Gafton & Rosswog, 2019



Poster no 6

Martyna Chruślińska

(*read: Hroo-shlin-ska*) m.chruslinska@astro.ru.nl Radboud University, NL



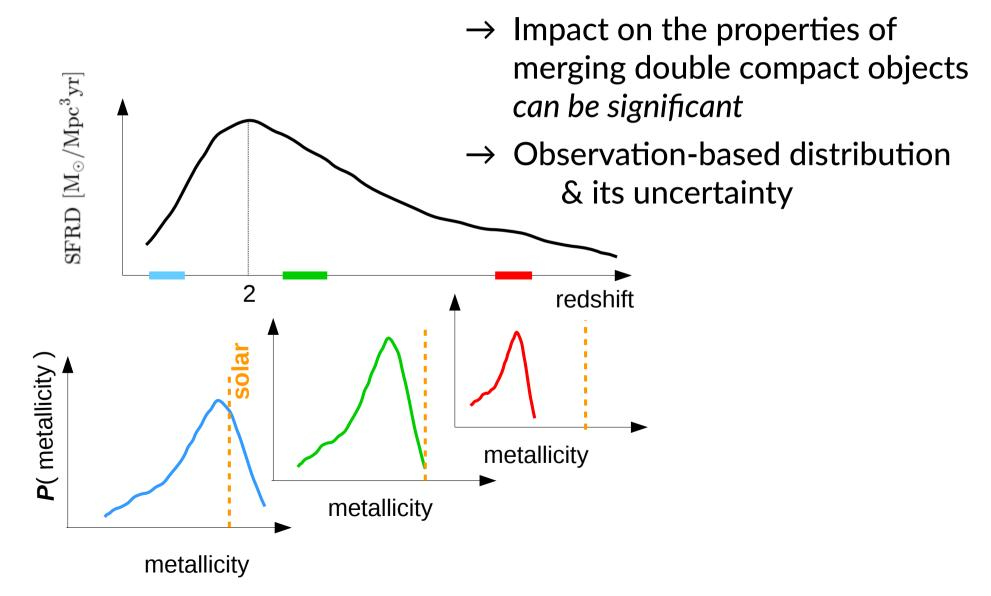
All methods use one particular ingredient...

Poster no 6

Martyna Chruślińska

(read: Hroo-shlin-ska) m.chruslinska@astro.ru.nl Radboud University, NL

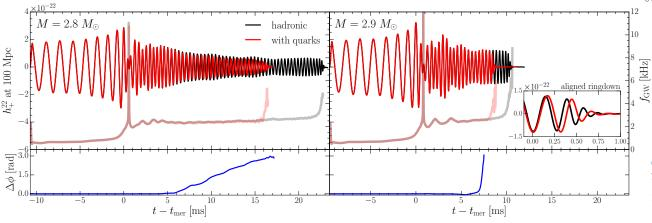
cosmic SFR density & its distribution over metallicities

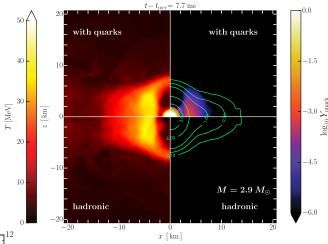




Can quarks be seen in gravitational waves?

- We have investigated the impact of a hadron-quark phase transition in a neutron star merger at finite temperatures.
- Small fraction of quarks is present in hot regions at all times.
- This causes a de-phasing of the waveform compared to the hadronic case. The ring-down is also modified.





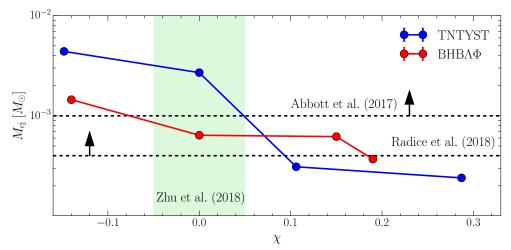
Elias Roland Most V. Dexheimer, L.J. Papenfort, H. Stöcker, L. Rezzolla

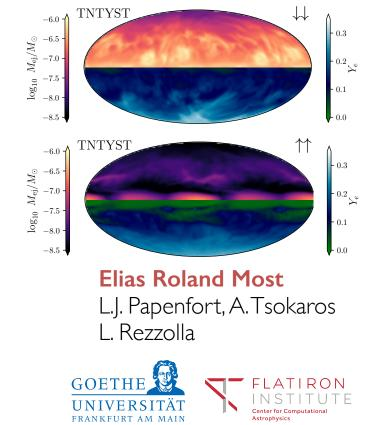


E.R.Most et al. Phys. Rev. Lett., 122:061101, 2019

Impact of high spins on mass ejection

- We have investigated the impact of high spins on the dynamical mass ejection in neutron star mergers.
- Spins with millisecond periods aligned with the orbital angular momentum can suppress the mass ejection by up to one order of magnitude $(M_{\rm ej} \simeq 10^{-4} M_{\odot})$.
- Misaligned spins can enhance it.





E.R.Most et al. ApJ, in press, 1904.04220, 2019



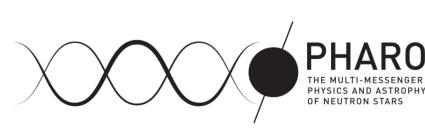
Signatures of Quark-Hadron Phase Transitions in General-Relativistic Neutron-Star Mergers

Veronica Dexheimer

in collaboration with Elias Most, Jens Papenfort, Matthias Hanauske, Luciano Rezzolla and Horst Stöcker

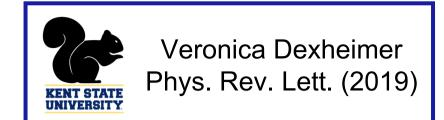
> Phys. Rev. Lett. 122 (2019) no.6, 061101 ArXiV 1807.03684



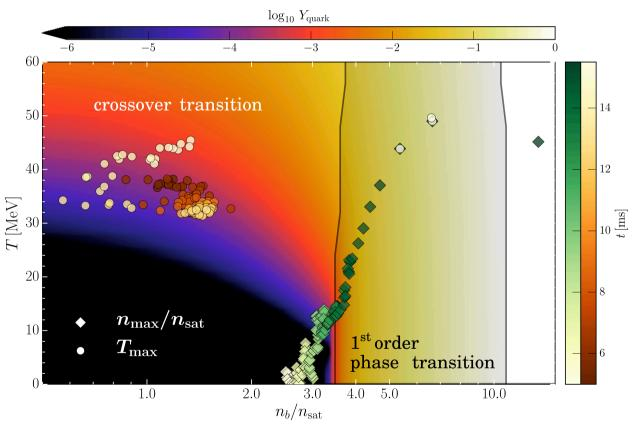




Results of Simulation on the QCD Phase Diagram



- ★ solve general-relativistic hydrodynamics equations using 3D Chiral Mean Field (CMF) equation of state
- ★ deconfinement to quark matter takes place in binaries with final masses >2.7 M_{sun}
- ★ first-order phase transition induced collapse generates large temperatures and densities



(but not charge fraction) in the center of the hypermassive-star

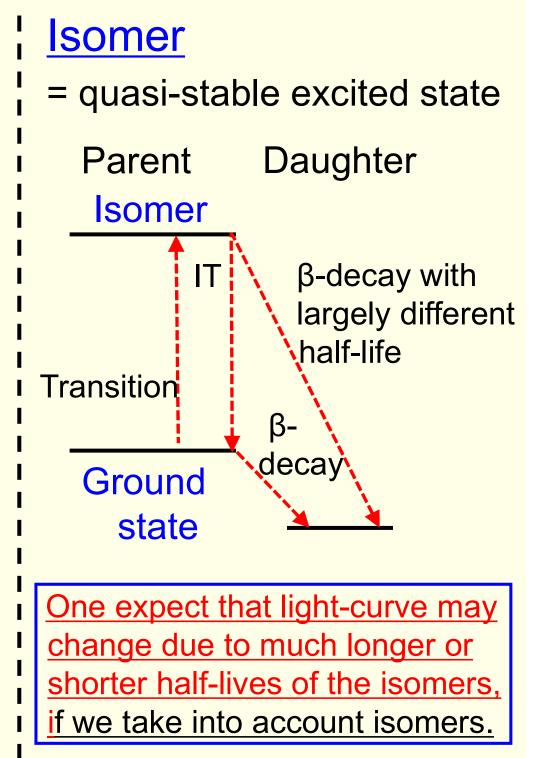


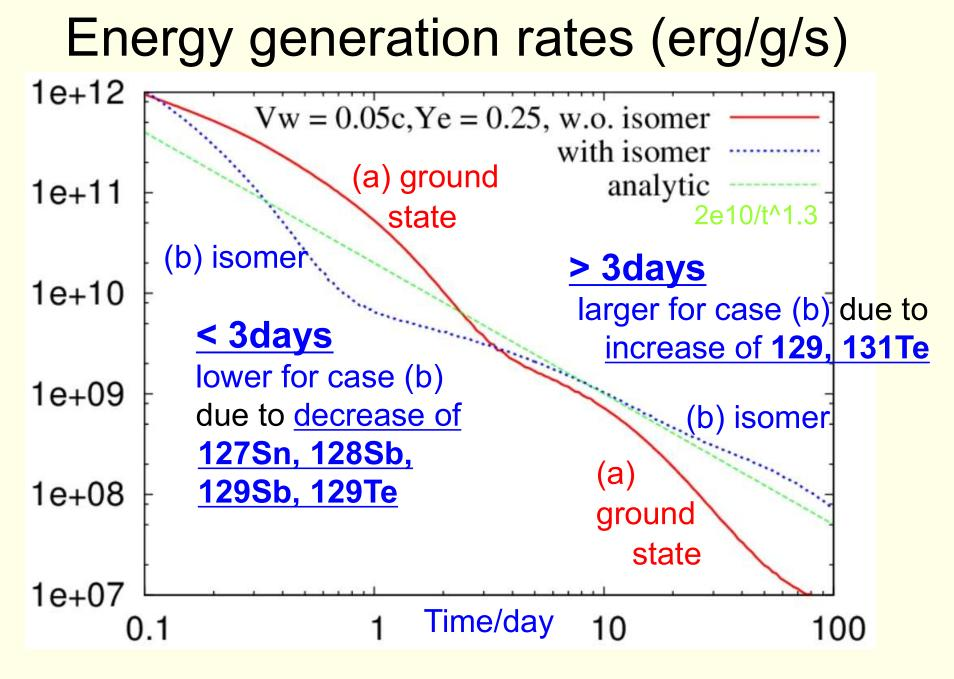


<u>Effects of isomers of</u> <u>Sn, Sb, Te, and I on a</u> <u>kilonova associated</u> <u>with neutron star</u>

<u>mergers</u>

Shin-ichiro Fujimoto (National Institute of Technology, Kumamoto College) Masa-aki Hashimoto (Kyushu Univ.)





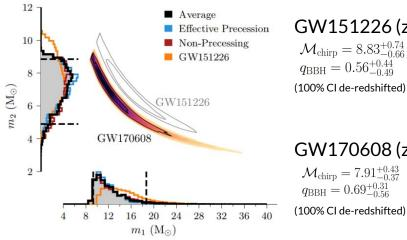
We examine (1) <u>dependence on Ye and Vw</u> and (2) <u>impact of isomers on a light curve of a kilonova</u>



Exploring the progenitors of low-mass **BBH** mergers detected by LIGO/Virgo

🕋 🕋 🗓 UnivEarthS 🔘

Federico García, Sylvain Chaty (AIM/CEA France) A.Simaz Bunzel (IAR Argentina) E.Porter, E.Chassande-Mottin (APC France)



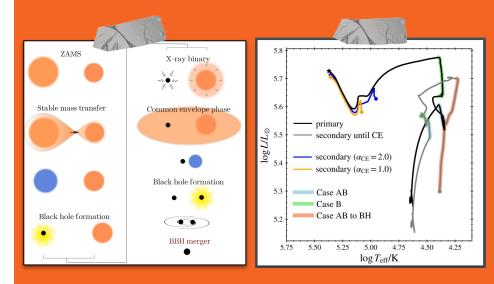
GW151226 (z=0.09)

 $q_{\rm BBH} = 0.56^{+0.44}_{-0.49}$ (100% CI de-redshifted)

GW170608 (z=0.07)

 $\mathcal{M}_{chirp} = 7.91^{+0.43}_{-0.37}$ $q_{\rm BBH} = 0.69^{+0.31}_{-0.56}$

(100% CI de-redshifted)



We used **MESA 1D-stellar evolution code** to model binary systems leading to BBH mergers

We incorporated a numerical treatment of unstable mass-transfer for common-envelope ejection and a prescription for BH formation

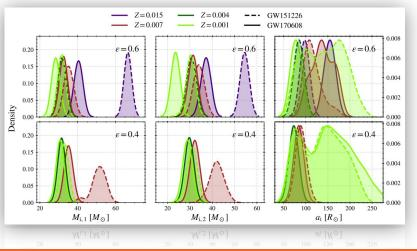
We built a grid of ~50 000 runs considering different values of stable ($\boldsymbol{\varepsilon}$) and unstable ($\boldsymbol{\sigma}_{cr}$) MT efficiency, & metallicity (Z) to find binary progenitors compatible with GW170608/GW151226

Abbott+2017

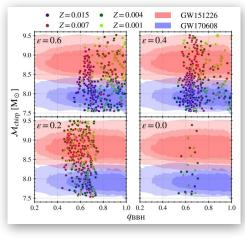
Université Cert

BPS-like approach (10⁷ binaries) based on our 50 000 MESA simulations

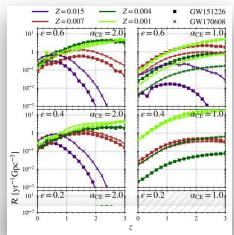
Progenitor properties



BBH properties



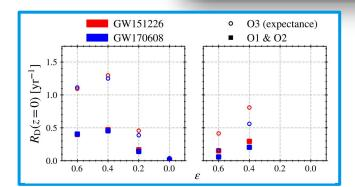
Merger-rate estimates



- → Progenitor properties: according to metallicity & mass-transfer efficiency
- → Distributions of **BBH mass-ratios** and **time-delays**
- → Merger-rate estimates: comparison with O1/O2 runs from LIGO/Virgo and O3 expectations.



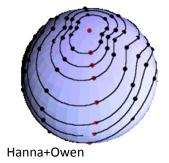
Interested? See our poster for more info! (Garcia et al. 2019 to be submitted soon)







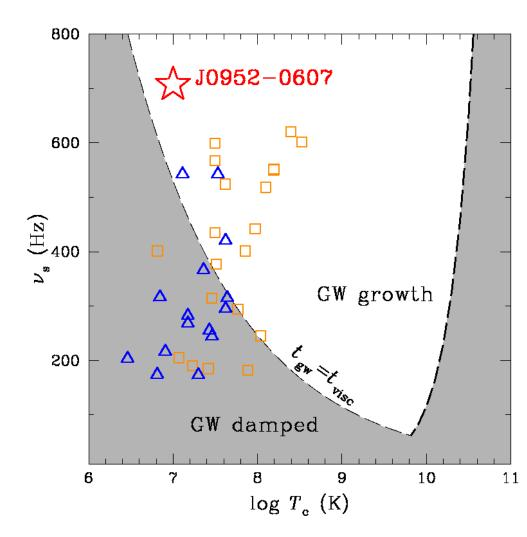




Using electromagnetic observations to search for and constrain gravitational waves from pulsars



Wynn C.G. Ho (Haverford, USA), Andrey I. Chugunov (Ioffe Institute, Russia), Craig O. Heinke (Alberta, Canada)



R-mode fluid oscillation

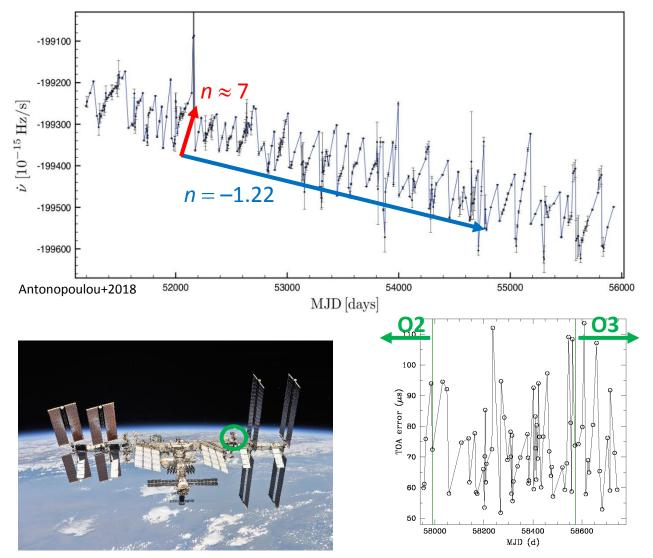
- mode growth by gravitational wave emission, t_{gw} (v_s)
- mode damped by viscosity, t_{visc} (v_{s} , T_{c})
- instability window: $t_{gw} (v_s) = t_{visc} (v_s, T_c)$
- GW searches for r-modes in pulsars
- observations of millisecond pulsars and low-mass X-ray binaries
 o PSR J0952–0607

> 2^{nd} fastest spinning neutron star ($v_s = 707$ Hz) > radio and gamma-ray detection and GW search

> X-ray detection and T_c constraint

Using electromagnetic observations to search for and constrain gravitational waves from pulsars

Wynn C.G. Ho (Haverford, USA), Danai Antonopoulou (Nicolaus Copernicus Astronomical Center, Poland), Zaven Arzoumanian (NASA Goddard Space Flight Center, USA), Slavko Bogdanov (Columbia, USA), Teruaki Enoto (Kyoto, Japan), Cristobal M. Espinoza (Santiago de Chile, Chile), Paul S. Ray (Naval Research Laboratory, USA)



- Pulsar braking index $n = \ddot{v}v/\dot{v}^2$
 - $_{\circ}$ pulsar observations: 13 with *n* <~ 3
 - $_{\circ}$ *n* = 3 for magnetic dipole, *n* = 5 for GW mountain

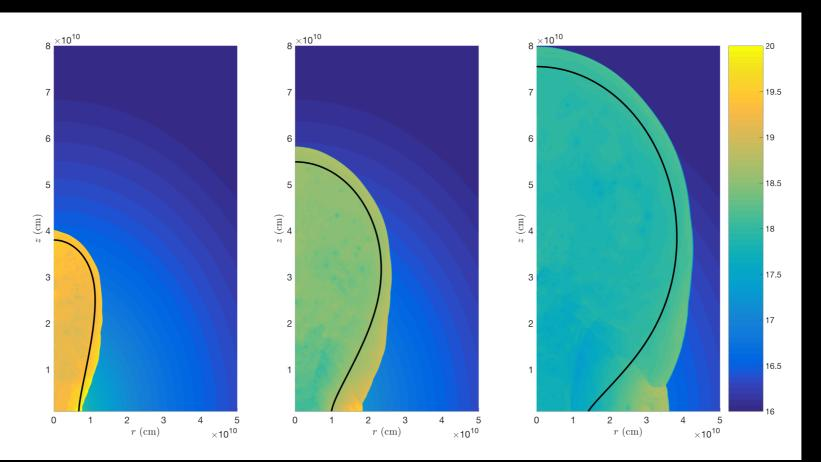
HAVERFORD

COLLEGE

- \circ *n* = 7 for GW r-mode
- PSR J0537–6910 (aka Big Glitcher)
 - $_{\circ}$ spin frequency $\nu=$ 62 Hz
 - $_{\circ}$ glitch rate ~ 3.5/yr
- ∘ 1999–2011: timed using RXTE
- o July 2017–present: timed using NICER

#15

The Propagation of Choked Jet Outflows Christopher Irwin, HUJI/TAU Collaborators: Tsvi Piran (HUJI), Ehud Nakar & Ore Gottlieb (TAU)



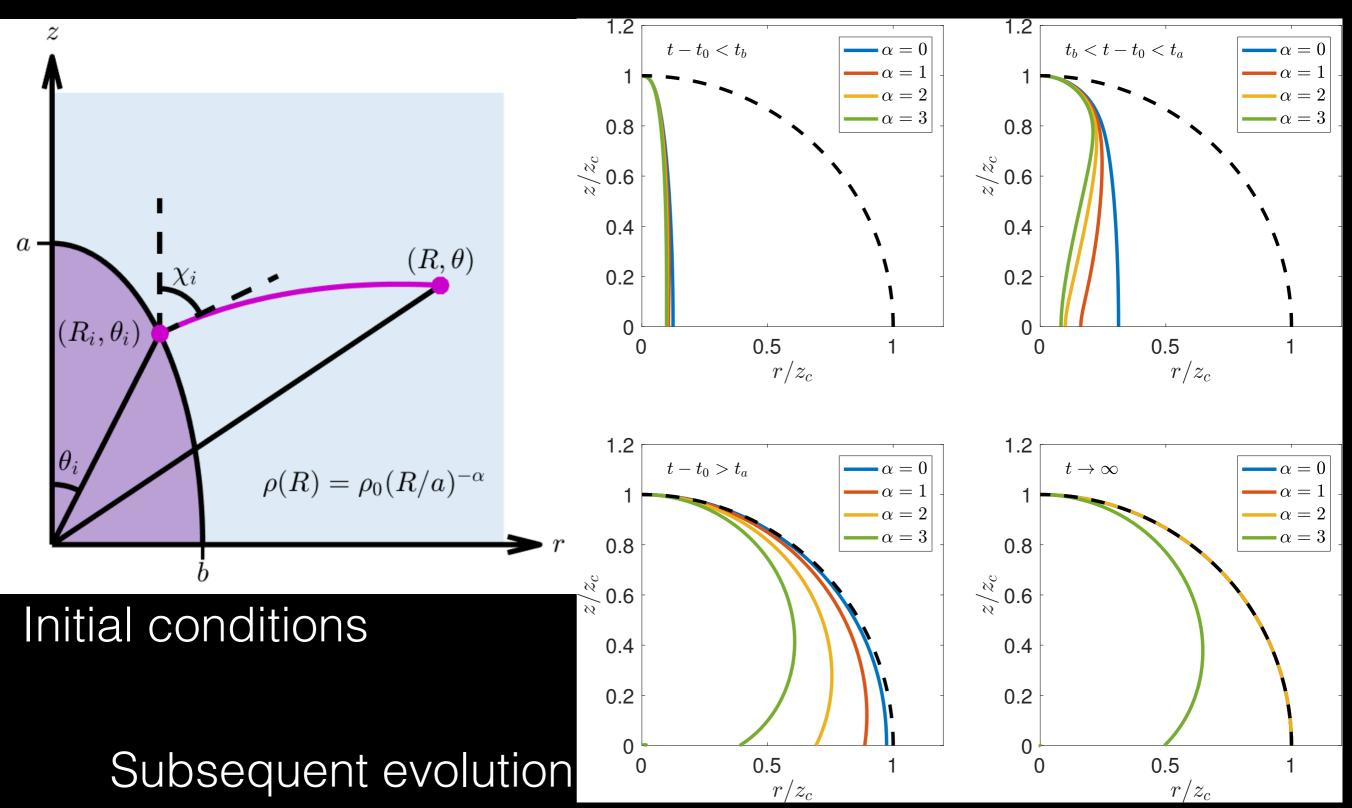


arXiv: 1907.04985

האוניברסיטה העברית בירושלים THE HEBREW UNIVERSITY OF JERUSALEM



What happens to initially jetted outflows after the jet is switched off?







Amplitude interferometry for detection of gravitational waves

Dong-Hoon Kim and Sascha Trippe

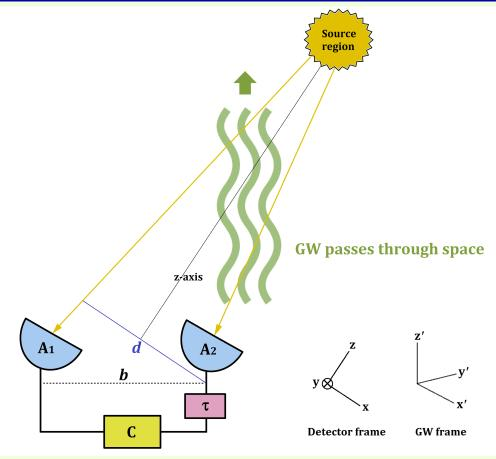
Department of Physics and Astronomy, Seoul National University, Seoul 08826, Korea; ki13130@gmail.com

Abstract

A novel method to detect gravitational waves is proposed, based on *amplitude interferometry* rather than conventional Michelson-type interferometry. In this proposal, electromagnetic waves such as light from a distant star and infalling radiation from the Cosmic Microwave Background are used instead of laser light. Electromagnetic radiation undergoes a perturbation as gravitational waves pass through its background. By means of an intensity interferometer, two beams of such perturbed radiation can be collected and converted into electronic signals, which are then combined by a correlator. The resulting interference pattern will provide the properties of the perturbed radiation, in which effects of gravitational waves are encoded: tiny variations in the fringe pattern and visibility. A *residual* is computed for the cumulative variations over a considerable time interval, from which the gravitational-wave sensitivity curves are obtained.

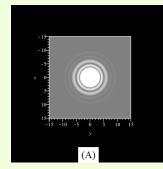
Basic ideas

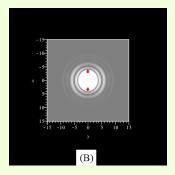
A layout of observation via *intensity interferometry*: Two antennas A_1 and A_2 located at a distance b observe a target. Each antenna observes an intensity given by a superposition of EMWs emitted from multiple point sources within the source region. At each antenna, the intensity is recorded and converted into an electronic signal. The signals are combined by a correlator C. Optical path differences are compensated by an electronic delay in one of the interferometer arms, *i.e.* $d = c\tau$. However, as GWs pass through our space, EMW fields undergo a perturbation, which changes the intensity of the fields and then the electronic signals to be fed into the correlator. The

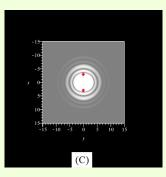


net perturbation of the correlated signals is analyzed to identify GW effects encoded in it.

The fringe pattern changes due to the GW effects.



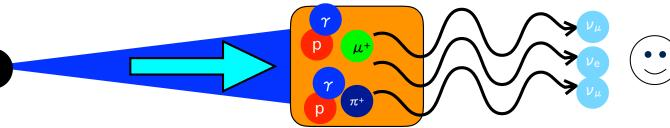


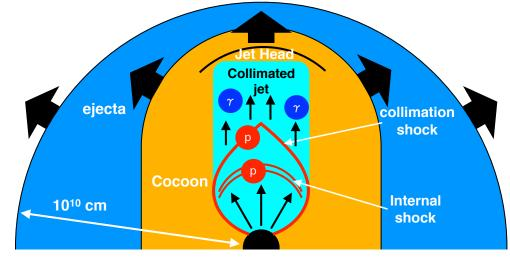




High-energy Neutrinos from Neutron Star Mergers Shigeo S. Kimura References

1) SSK, Murase, Meszaros, Kiuchi, 2017, ApJL, 848, L4 2) SSK, Murase, Bartos, Ioka et al. 2018, PRD, 98, 043020



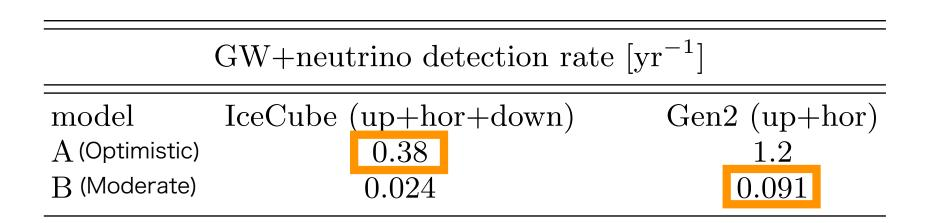


Collaborators Peter Meszaros, Kohta Murase (Penns State) Kunihito Ioka, Kenta Kiuchi (Kyoto University) Imre Bartos (University of Florida) Ik Siong Heng (University of Glasgow)

Neutrino Detection Probability Coincident with Graviational Waves

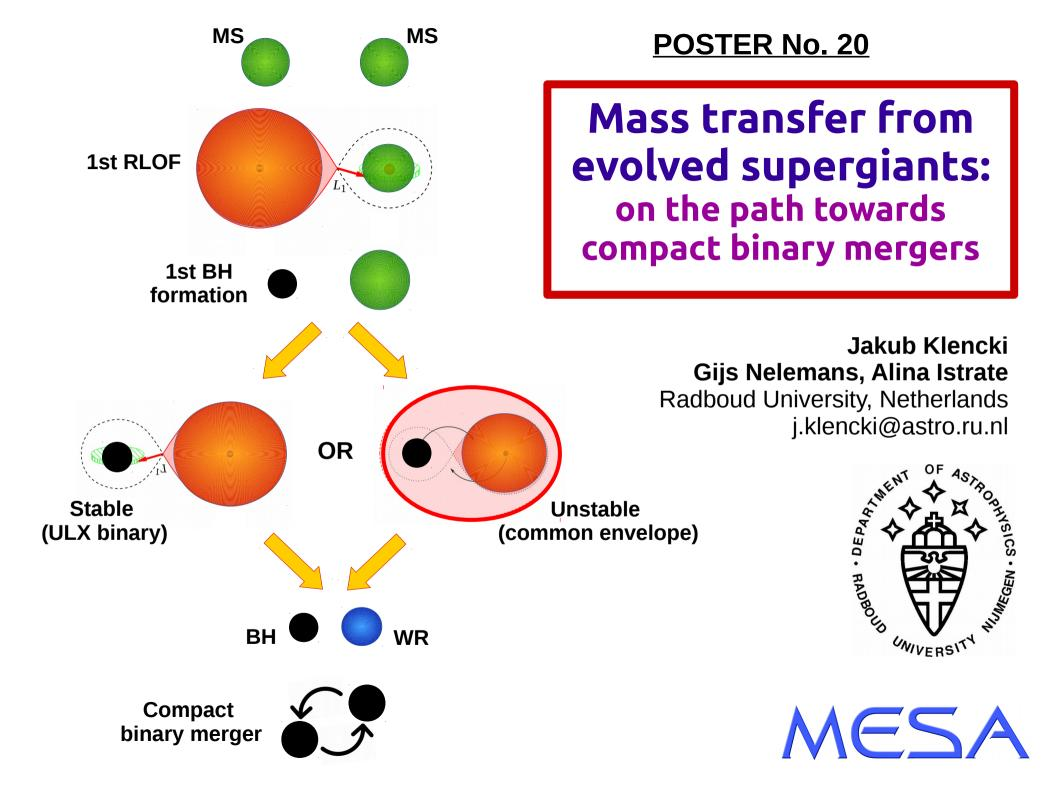
NS–NS ($\Delta T = 10$ years)	IC (all)	Gen2 (all)
EE-mod-dist-A	0.11-0.25	0.37–0.69
EE-mod-dist-B	0.16-0.35	0.44–0.77
EE-opt-dist-A	0.76–0.97	0.98–1.00
EE-opt-dist-B	0.65–0.93	0.93-1.00

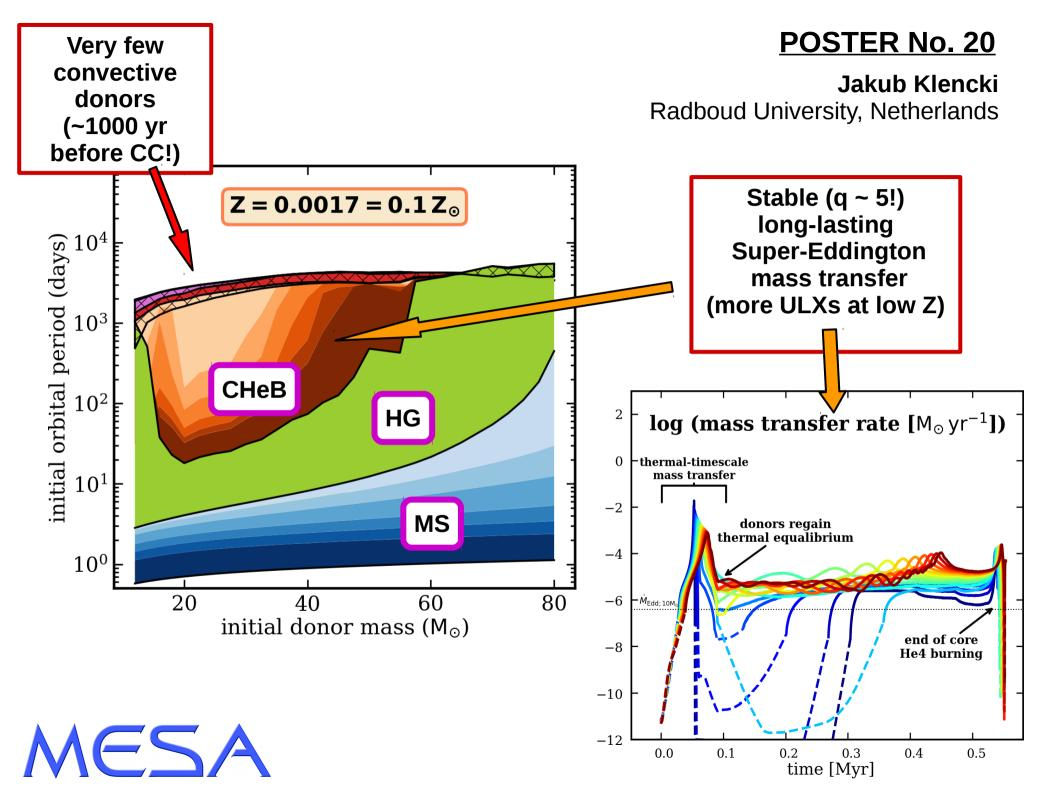
Multi-messenger detection of GW+v is possible!!







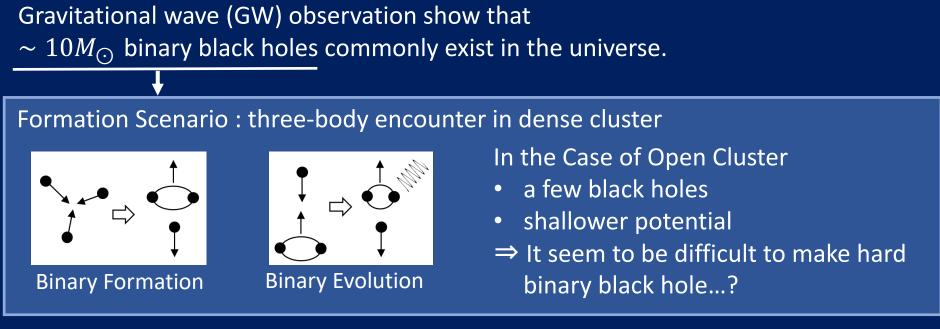






Formation of binary black holes in open clusters as gravitational wave sources

Jun Kumamoto (The University of Tokyo) Collaborator : M. S. Fujii A. Tanikawa



Our Simulations :

We performed a series of direct N-body simulations with a $\sim 10^{3-4} M_{\odot}$

Our Results :

- In open cluster, binary black holes can be formed.
- The number of BBH mergers is 20-50 % of that for globular clusters. Thus, open clusters can be a dominant formation site of hard binary black holes.

Formation of binary black holes in open clusters as gravitational wave sources

difference of formation processes of merging BBH in globular cluster and open cluster

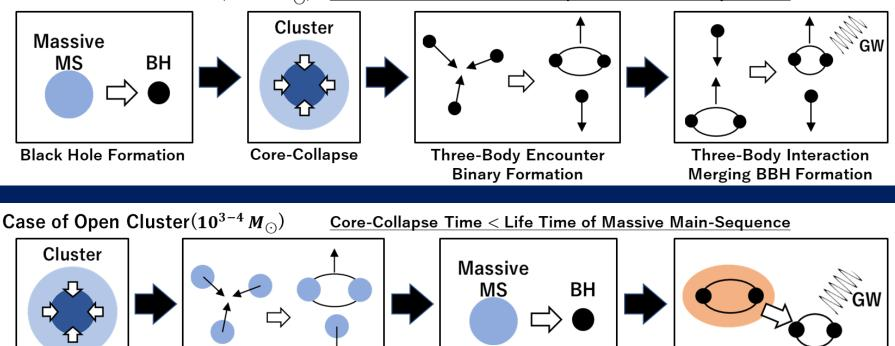
• core-collapse time :
$$t_{cc} \sim 500 \frac{N}{\log(0.4N)} \left(\frac{\rho_{hm}}{10^4 M_{\odot} \text{pc}^{-3}}\right)^{-2} \text{yr}$$

Three-Body Encounter

Binary Formation

• For stars with a mass of $100 M_{\odot}$, the main-sequence life-time : ~ 3 Myr

Case of Globular Cluster($10^{5-6} M_{\odot}$) Life Time of Massive Main-Sequence < Core-Collapse Time



Black Hole Formation

Common Envelope

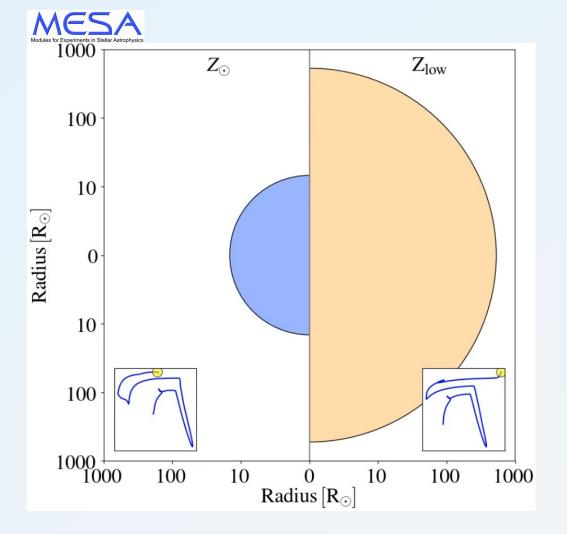
Merging BBH Formation

Core-Collapse



The size of stars stripped in binaries...





Stars stripped in binaries can expand to giant sizes, depending on how much hydrogen they retain. $\rightarrow 10 - 100 \text{ R}_{sun} \text{ at } Z_{sun}$ $\rightarrow > 400 \text{ R}_{sun} \text{ at } Z_{low}$

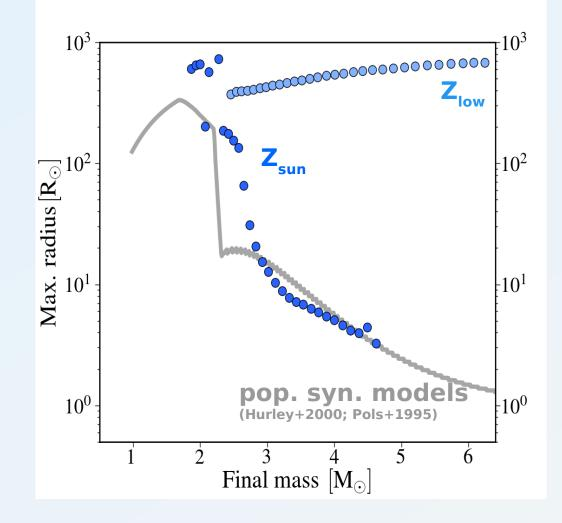
Eva Laplace - Poster 22

Poster 22

... and its impact on GW progenitors



Laplace et al. in prep.



More systems will interact again then population synthesis models assume! $\rightarrow 2 - 3 \times \text{more at } Z_{\text{sun}}$ $\rightarrow 2 - 30 \times \text{more at } Z_{\text{low}}$

Poster 22

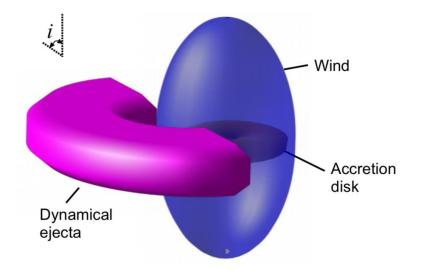


Polarization of Kilonova Emission from a Black Hole-Neutron Star Merger

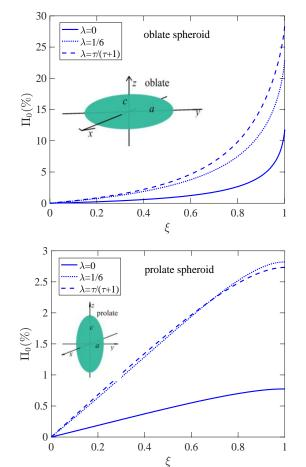
Yan Li & Rong-Feng Shen liyan287@mail2.sysu.edu.cn , shenrf3@mail.sysu.edu.cn Sun Yat-sen University

Ejecta components in a BH-NS merger

Theoretical polarization calculation for oblate/prolate spheroid



Note: a small amount of free neutrons (not shown here) may survive in the fastest, top layer of either the tidal ejecta or the disk wind (Metzger et al. 2015).



Polarization of Kilonova Emission from a Black Hole-Neutron Star Merger (Li & Shen, ApJ, 2019)

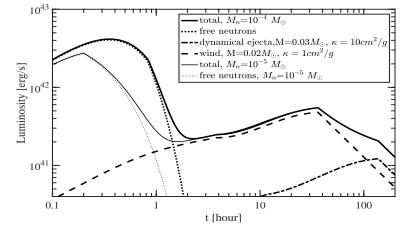
General consideration for the polarization of kilonova emission from a BH-NS merger

The net polarization from an ellipsoidal shape of photosphere can be generally estimated from the following equation

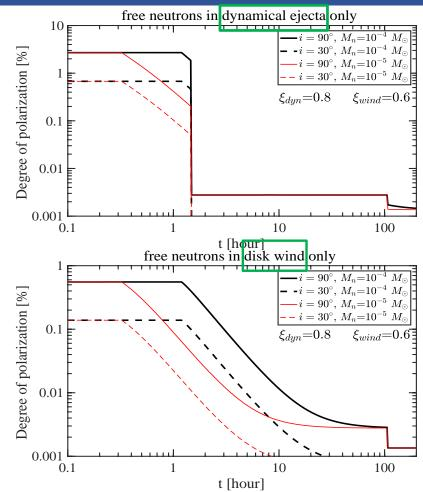
$$\Pi_{net} = \Pi_0 \tau_{es} sin^2 i$$

where Π_0 is the maximum degree of polarization that a given shape of ellipsoid (here, i.e., oblate or prolate) could ever obtain, Π_{net} reaches its maximum value only when $\tau_{es} = 1$ and i = 90°.

Results



The bolometric luminosity light curve for a kilonova from a BH-NS merger, assuming free neutrons survived in the outmost layers of dynamical ejecta.



The polarization of the observed emission. Initially, the photosphere is located in the free neutron layer and $\tau_{es} \approx 1$ resulting in the polarization $\Pi_{net} \approx \Pi_0$. As the photosphere recedes to the r-process elementrich ejecta ($\nu < \nu_n$), τ_{es} drops quickly, resulting in the significant decrease of the polarization degree.



VHE afterglow of BNS mergers

<u>Haoxiang, LIN</u> Tomonori, TOTANI (UTokyo)

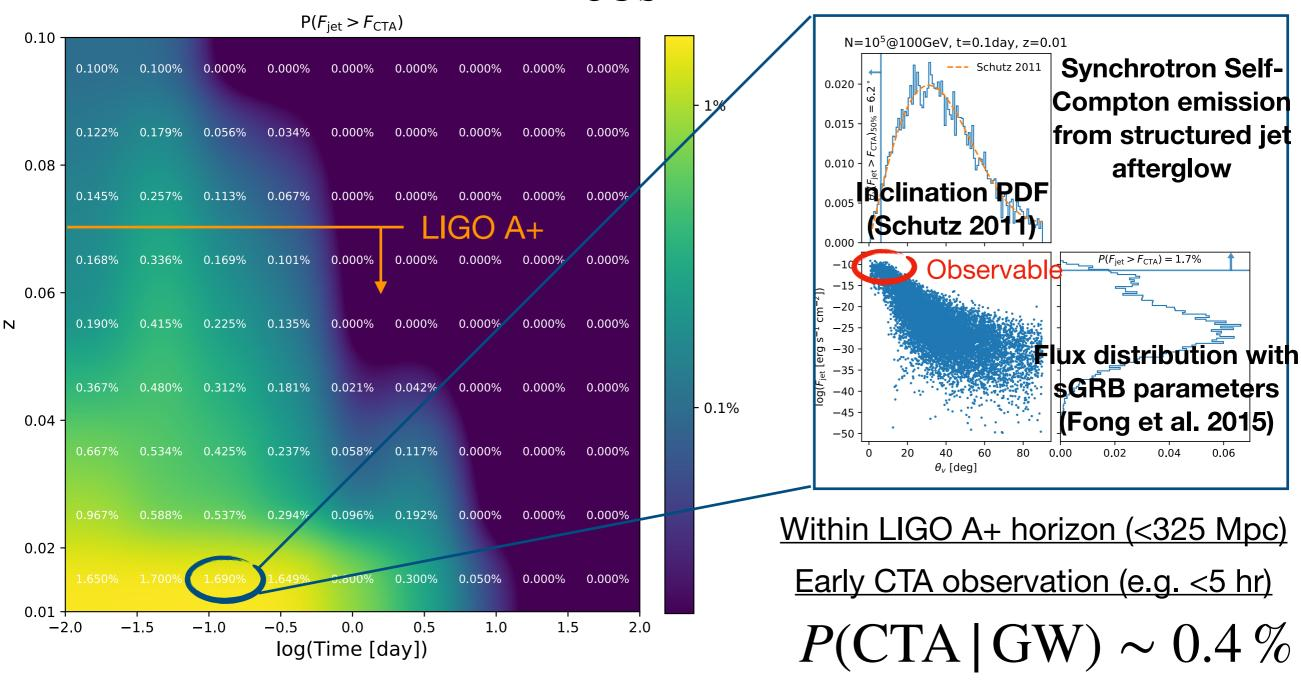
3 Very-High-Energy (VHE,>100GeV) Observable at large viewing **GRBs** reported this year! angle! First GW + GRB! (190114C, 180720B, 190829A) **GW+VHE** provides powerful probe of particle $^{\circ}$ acceleration theory/cosmic ray origin! Efficient VHE search with **Cherenkov Telescope Array** (CTA, ~2022) $\theta_v \approx 15 - 25^\circ$ LIGO+VIRGO: 1-10 pointings (Bartos 19, 1st CTA-symposium) Cherenkov detector GW detector GW 170817 Bartos+ MNRAS 2014 GRB 170817A

Will CTA see BNS mergers?

YKIS2019@YITP, Kyoto



 $Prob(t_{obs}, z)$ Map



Prob. that CTA sees a BNS after GW trigger, under inclination distribution of BNS mergers detected by GW, at source redshift z and observed time t_{obs}

Local R_{BNS} ~ 110–3840 Gpc⁻³ yr⁻¹ (O1+O2)

0.1–3 GW+CTA detections/year*

*CTA duty cycle will reduce the rate by a factor of ~5–10 (Bartos 19, 1st CTA symposium)

YKIS2019@YITP, Kyoto

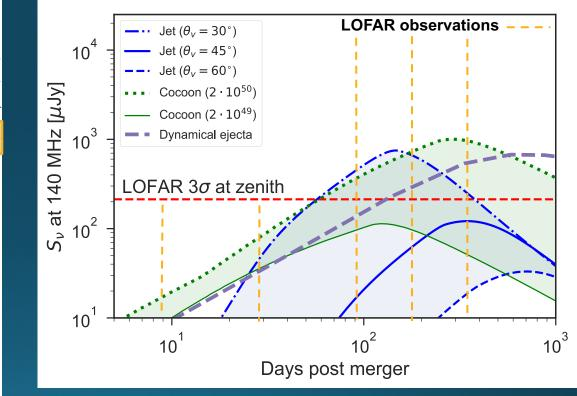




#26

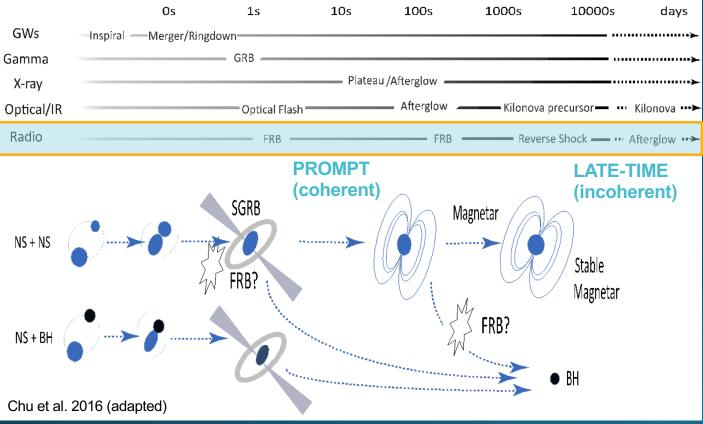
Observing radio signatures of compact mergers and GRBs with LOFAR (poster 26)

Kelly Gourdji University of Amsterdam Poster 26



Probing radio afterglow models



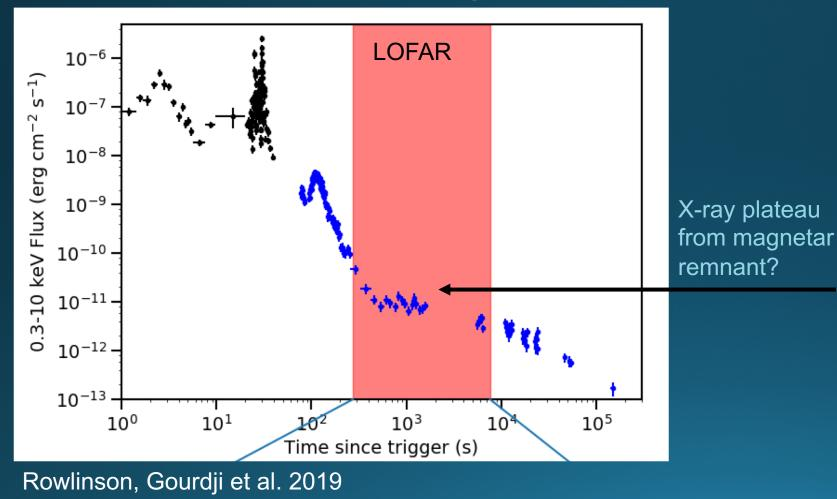


Kelly Gourdji

Observing radio signatures of compact mergers and GRBs with LOFAR (poster 26)

Kelly Gourdji University of Amsterdam Poster 26

Prompt LOFAR observations of long GRB 180706A



LOFAR constraints on:

- FRB-like emission
- persistent emission