

XIXth Workshop on Nuclear Astrophysics 25. - 30.3. 2019



Schloss Ringberg, Tegernsee (Germany)

On supernovae in binary systems

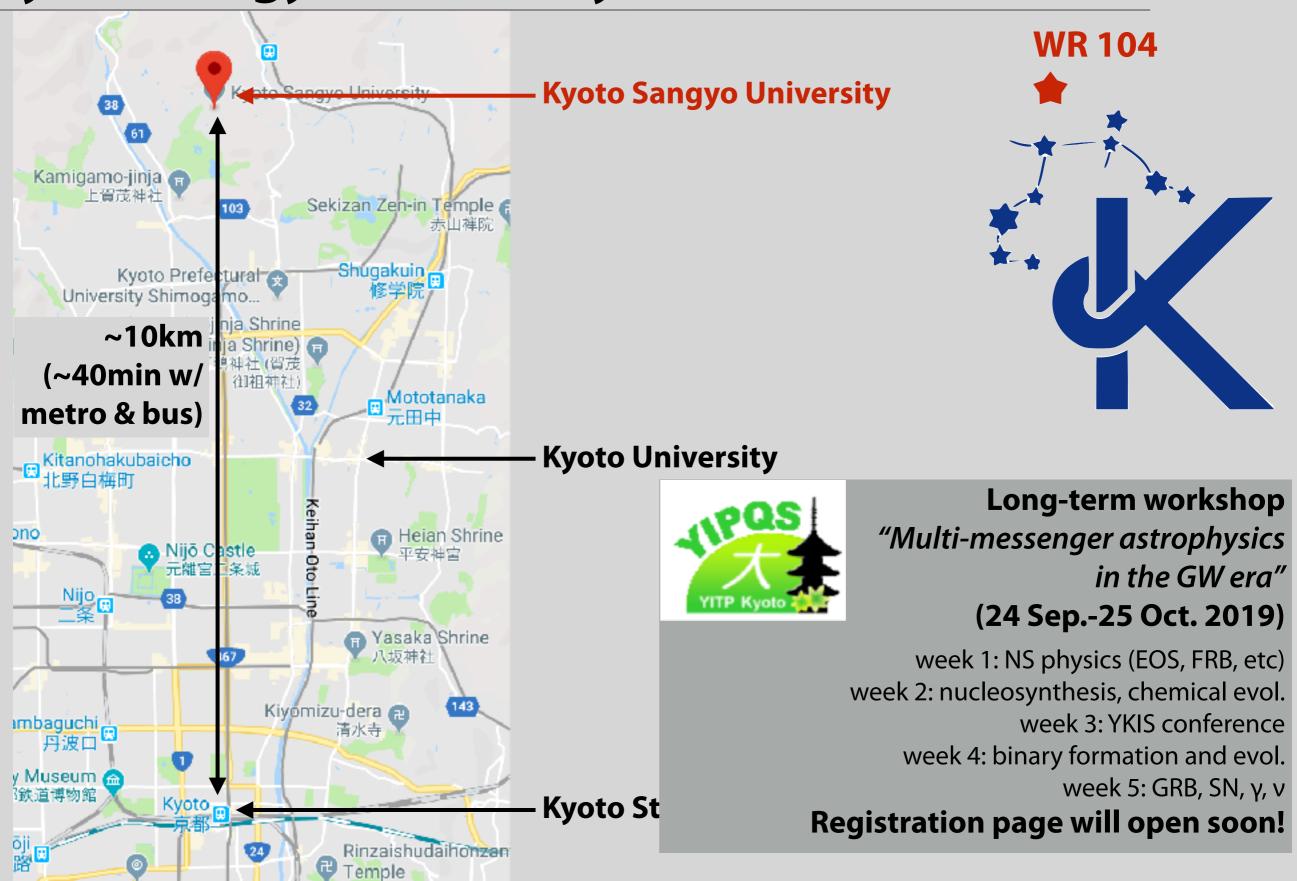
Yudai Suwa

(Kyoto Sangyo University)

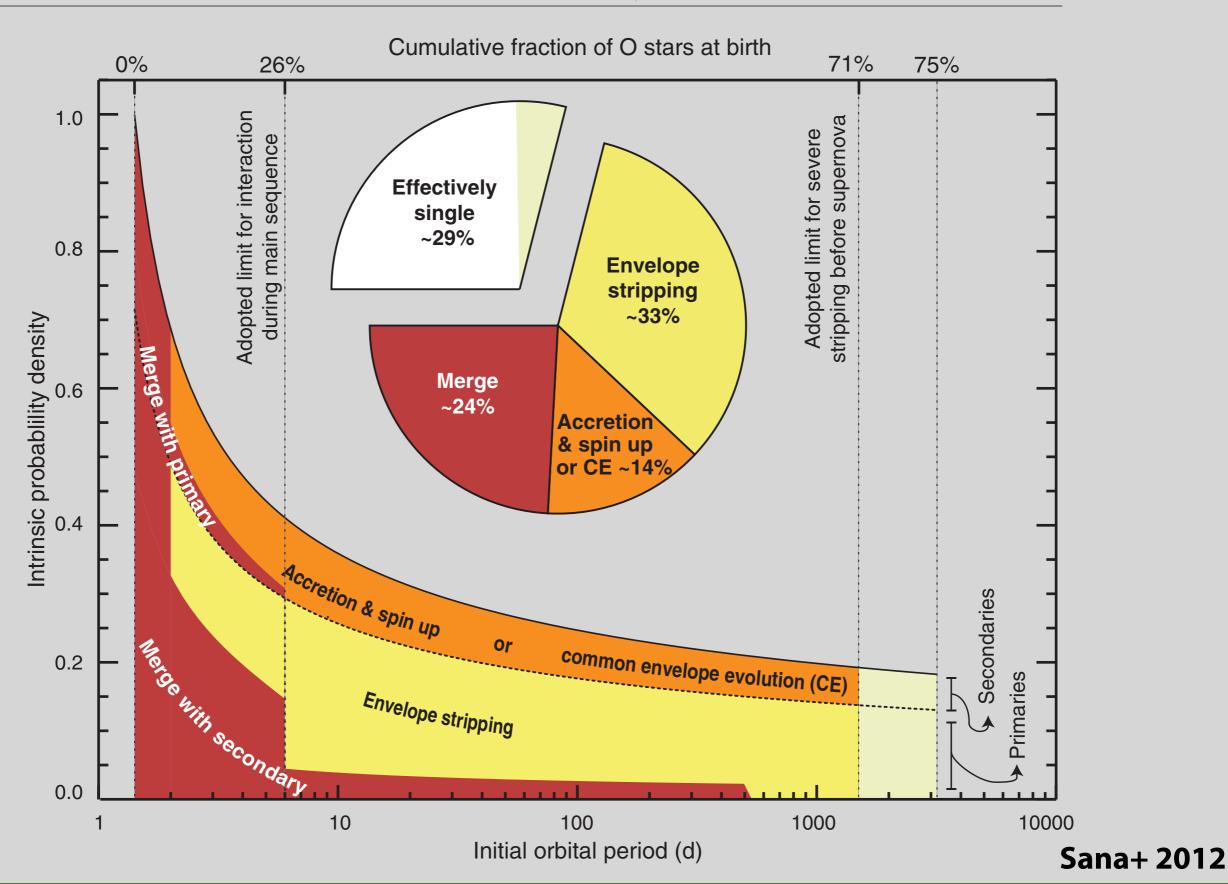
collaboration with

T. Yoshida (Tokyo), M. Shibata (Kyoto/AEI), H. Umeda (Tokyo), K. Takahashi (Bonn), K. Kashiyama (Tokyo)

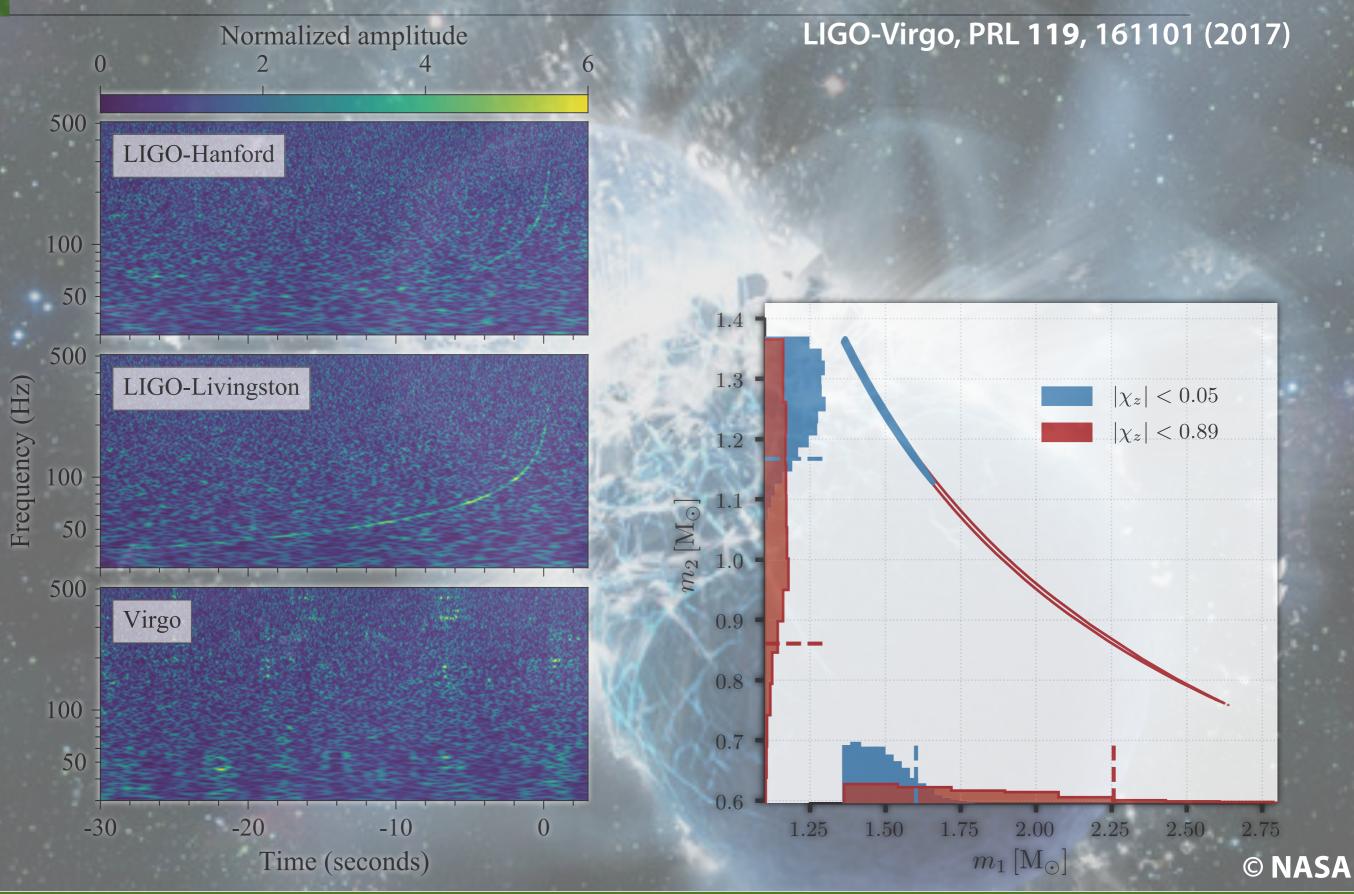
Kyoto Sangyo University(京都產業大学)



Fraction of interacting binary is high



GW170817: Death of neutron stars

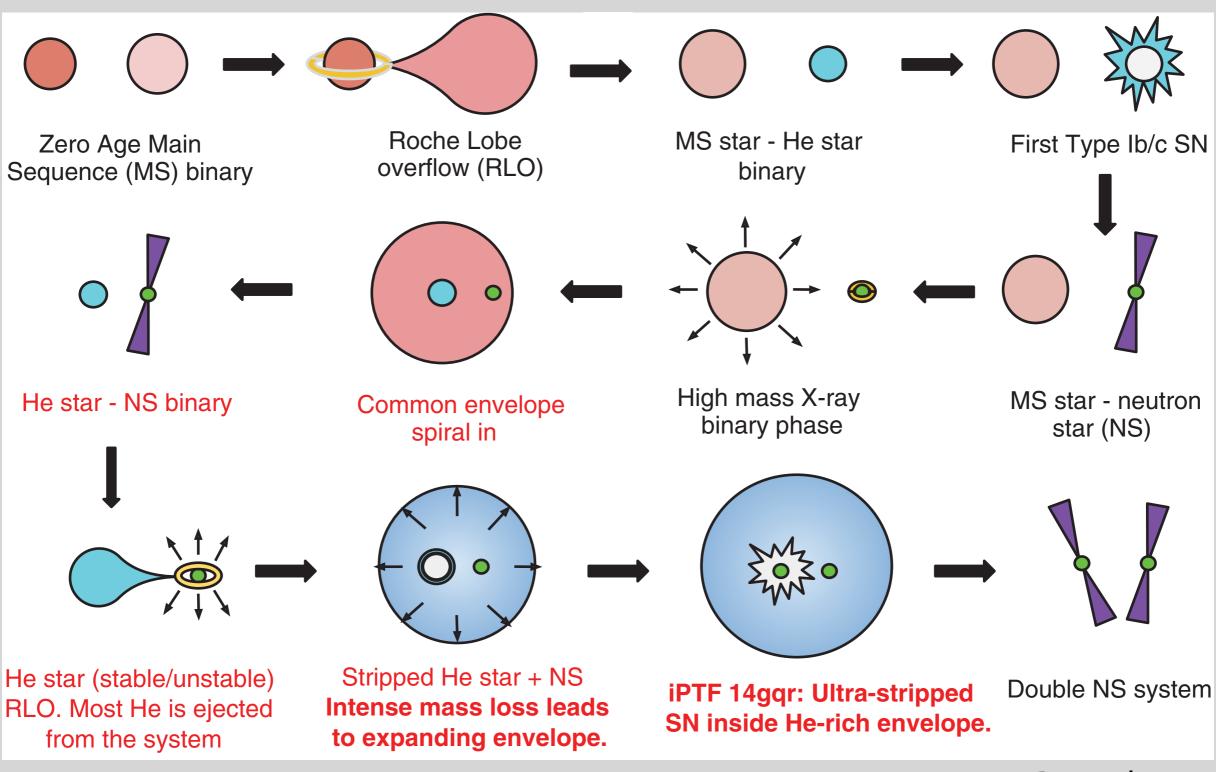


DNS

- In the Galaxy, six systems are expected to merge within cosmic age (~13.8Gyr=1.38x10¹⁰yr)
 - Merger time =>1.2x10⁸yr ($a_0/10^{11}$ cm)⁴(m/2.8M_☉)⁻³ -> a_0 <3x10¹¹cm is needed NB) The distance of Sun-Earth is 1AU=1.5x10¹³cm, R_☉=7x10¹⁰cm
- * Massive stars forming close binary systems must have experienced close binary interactions!
- * Do they make canonical supernovae? Probably, not.

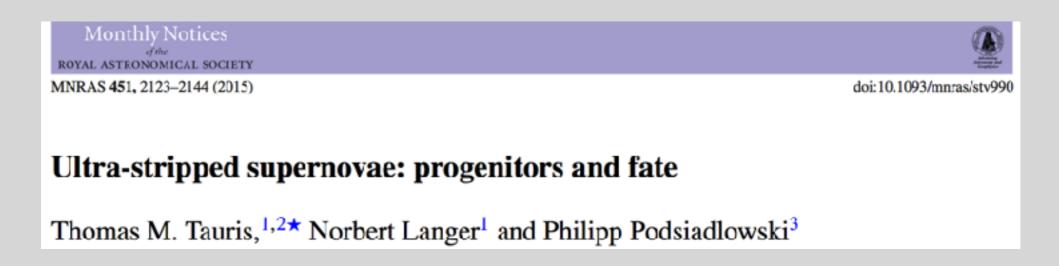
1. SNe from binary systems

How to make close DNSs?: binary evolutions



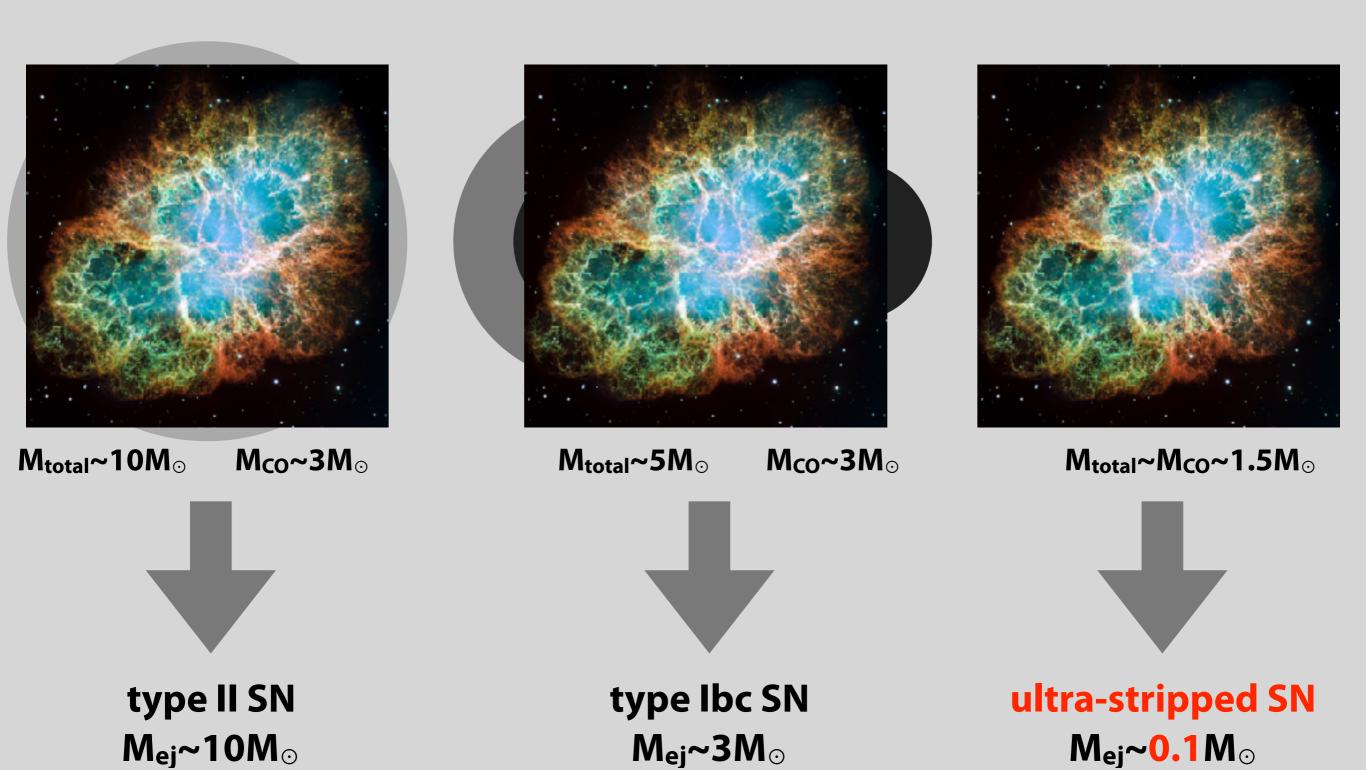
De et al. 2018

Ultra-stripped supernovae?



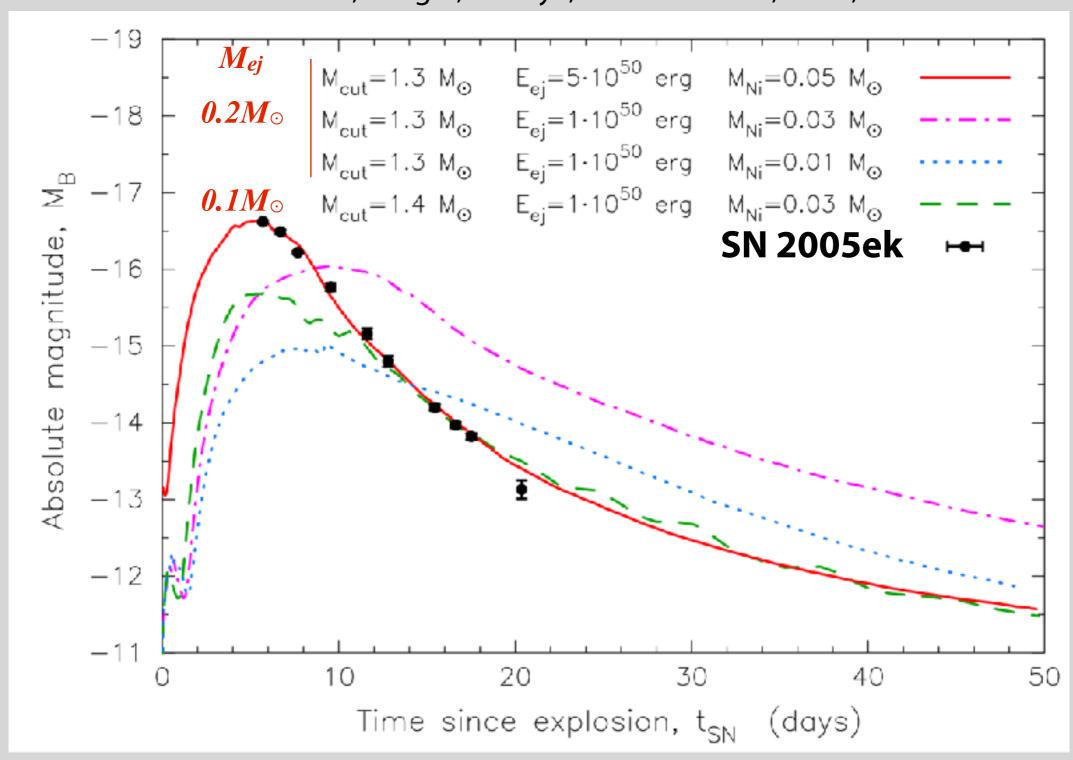
* "We therefore suggest to define ultra-stripped SNe as exploding stars whose progenitors are stripped more than what is possible with a non-degenerate companion. In other words, ultra-stripped SNe are exploding stars which contain envelope masses ≤ 0.2 M_☉ and having a compact star companion."

Ultra-stripped supernovae?



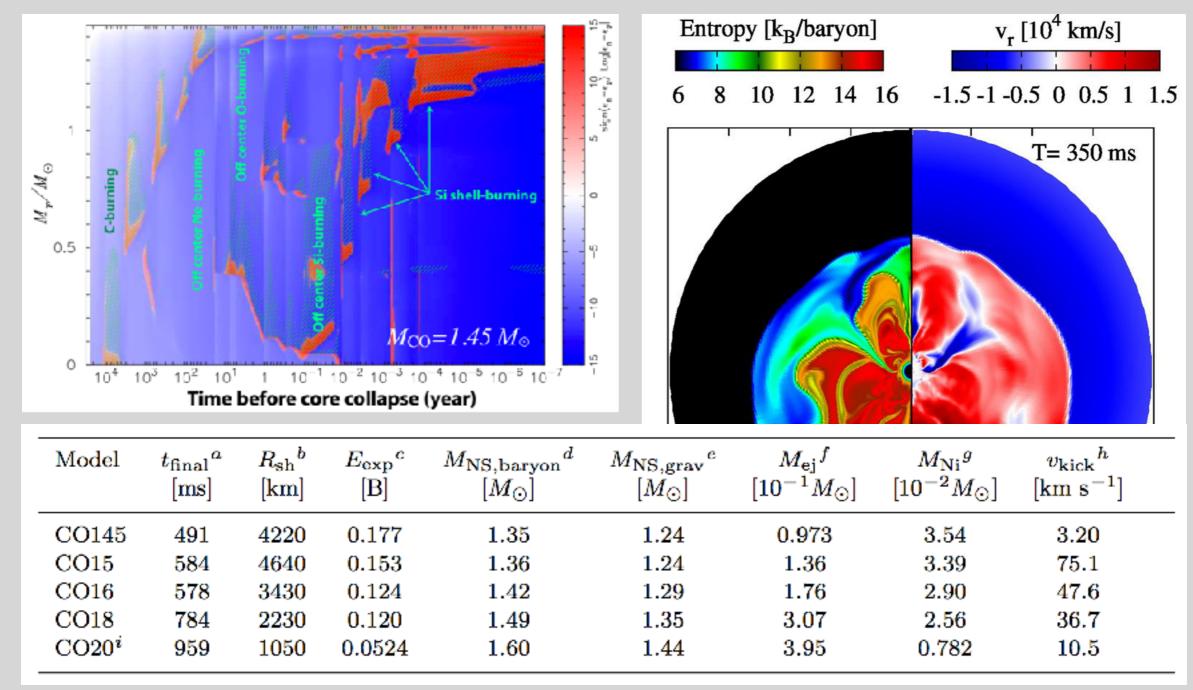
Small ejecta mass

Tauris, Langer, Moriya, Podsiadlowski, Yoon, Blinnikov 2013



Neutrino-driven explosions of ultra-stripped SN

[Suwa, Yoshida, Shibata, Umeda, Takahashi, MNRAS, 454, 3073 (2015)]

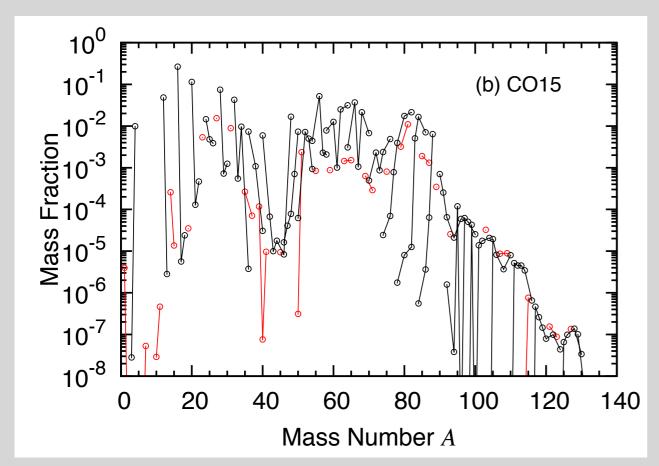


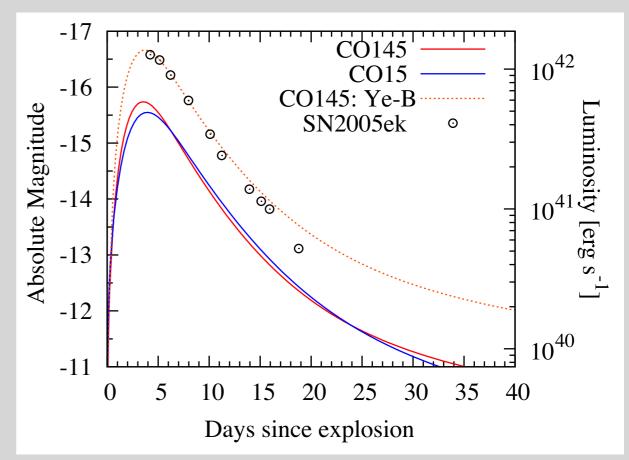
Ejecta mass $\sim O(0.1) M_{\odot}$, NS mass $\sim 1.4~M_{\odot}$, explosion energy $\sim O(10^{50})$ erg, Ni mass $\sim O(10^{-2})~M_{\odot}$; everything compatible w/ Tauris+ 2013

see also Moriya et al. (2017), B. Müller et al. (2018)

Nucleosynthesis yields and light curves

[Yoshida, Suwa, Umeda, Shibata, Takahashi, MNRAS, 471, 4275 (2017)]





NB) This is one-zone model based on Arnett (1982). Detailed radiation transfer calculations will be done.

Implications

- * small kick velocity due to small ejecta mass
- * small eccentricity (e~0.1), compatible with binary pulsars J0737-3039 (e=0.088 now and ~0.11 at birth of second NS)

 Piran & Shaviv 05
- * event rate (~0.1-1% of core-collapse SN) Tauris+13, 15, Drout+ 13, 14
 - SN surveys (e.g., HSC, PTF/ZTF, Pan-STARRS, and LSST) will give constraint on rate

Summary of Part1

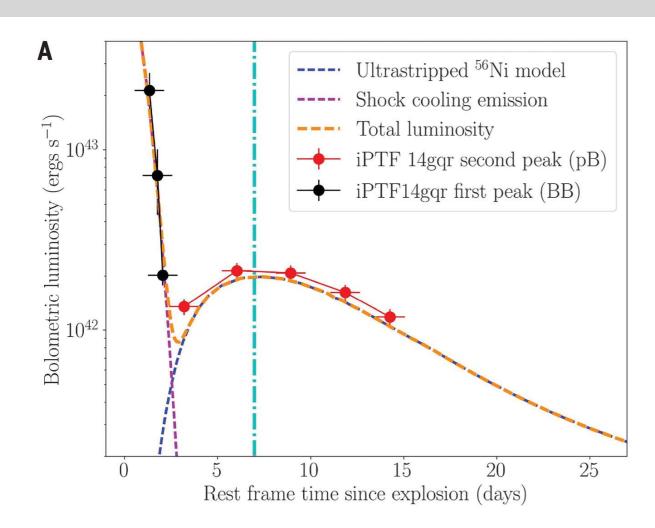
 Ultra-stripped SN might be second explosion in close binary forming double NSs

- * To test this conjecture, we performed
 - stellar evolution calculations of bare C/O cores
 - hydrodynamics simulations for neutrino-driven explosions
- Compatible with parameters explaining observations

Drout+ 13, Tauris+13

- $E_{\rm exp}=O(10^{50}){\rm erg}$
- $M_{\rm ej}\sim O(0.1)~M_{\odot}$
- $M_{\text{Ni}}\sim O(10^{-2})M_{\odot}$
- $M_{NS}\sim 1.2$ -1.4 M_{\odot} (gravitational)

iPTF 14gqr/SN2014ft



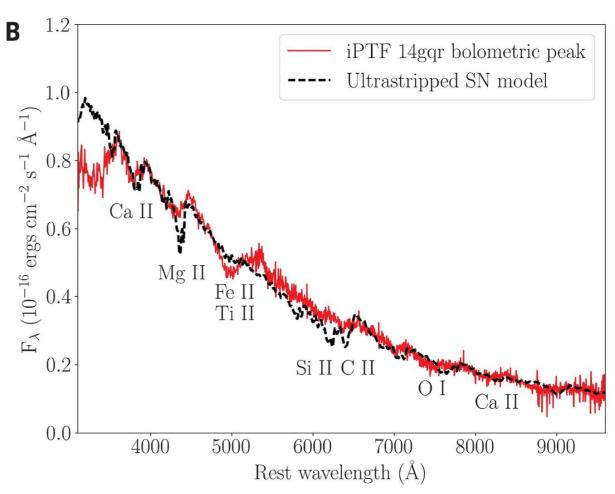


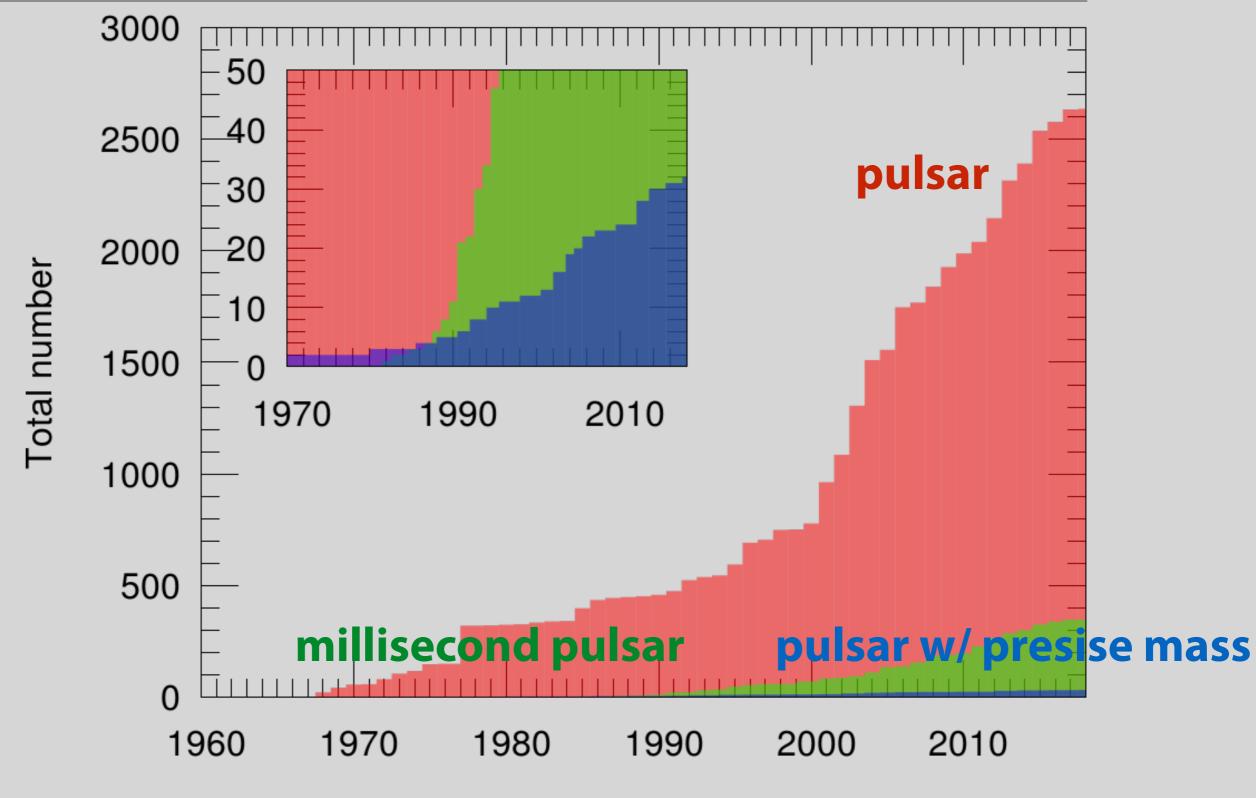
Fig. 5. Comparison of iPTF 14gqr to theoretical models of ultra-stripped SNe. (**A**) Bolometric light curve of iPTF 14gqr shown with a composite light curve consisting of ultra-stripped type Ic SN models (28) and early shock-cooling emission (25). The blue dashed line corresponds to the 56 Ni powered peak in the ultra-stripped SN models for $M_{\rm ej} = 0.2 \, M_{\odot}$, $M_{\rm Ni} = 0.05 \, M_{\odot}$, and $E_{\rm K} = 2 \times 10^{50}$ ergs; the magenta line corresponds to the early shock-cooling emission; and the

orange line represents the total luminosity from the sum of the two components. Blackbody (BB) luminosities represent the early emission, whereas pseudo-bolometric (pB) luminosities are used for the second peak (12). (**B**) Comparison of the peak photospheric spectra of iPTF 14gqr [the epoch is indicated by the cyan dashed line in (A)] to that of the model in (A). The overall continuum shape, as well as absorption features of O I, Ca II, Fe II, and Mg II, are reproduced (12).

De et al. 2018

2. Minimum NS mass from binary systems

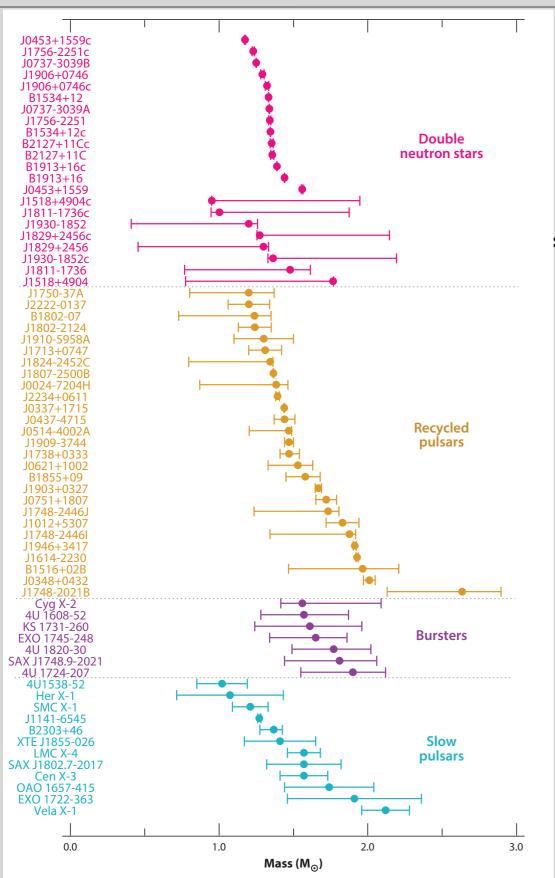
Pulsar number is increasing

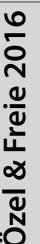


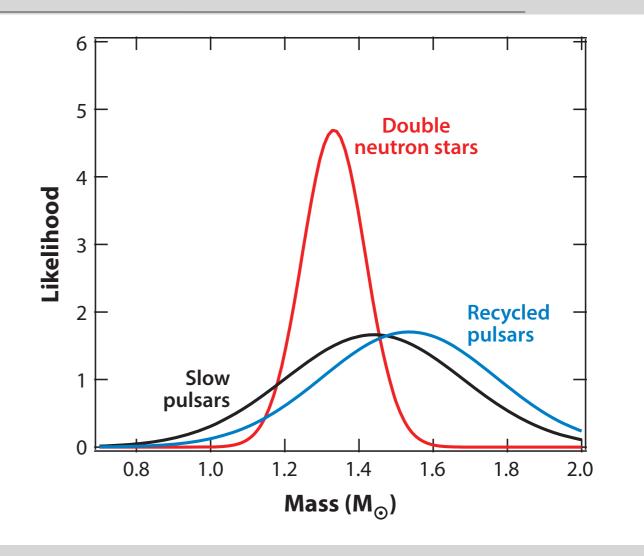
Discovery year

compiled data from ATNF pulsar catalog and P. Freire's table

NS mass measurements



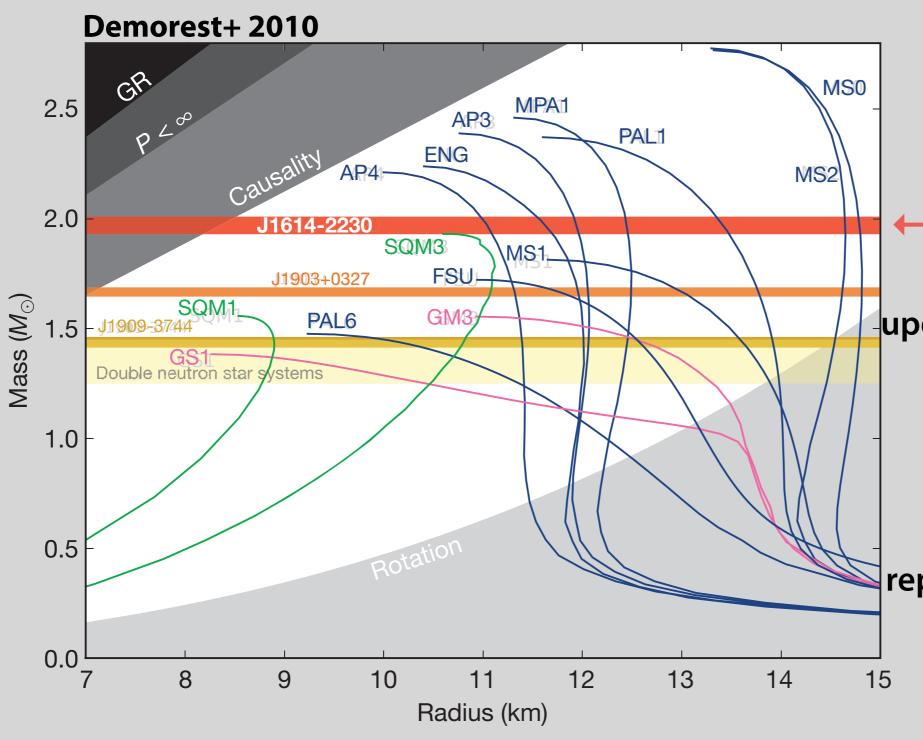




- * >2600 pulsars have been found in the Galaxy
- * 10% in the binary system
 - → mass measurement possible
 - 15 double NSs so far [Tauris+ 2017]

http://www3.mpifr-bonn.mpg.de/staff/pfreire/NS_masses.html

Massive NSs tell us nuclear physics



←1.97±0.04M_☉

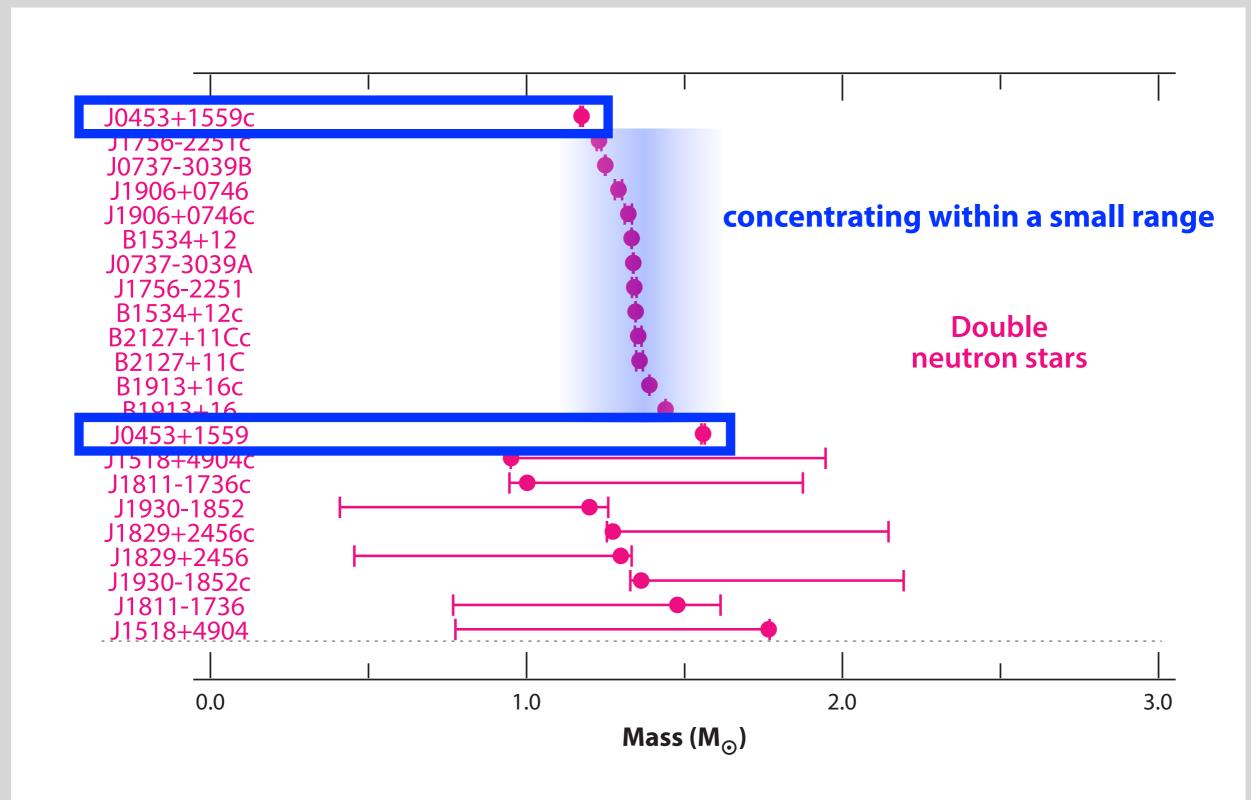
NB) mass estimation was updated by Arzoumanian+ 2018 as 1.908±0.016M_☉

Another massive NS was reported by Antoniadis+ (2013), J0348+0432, 2.01±0.04M_☉

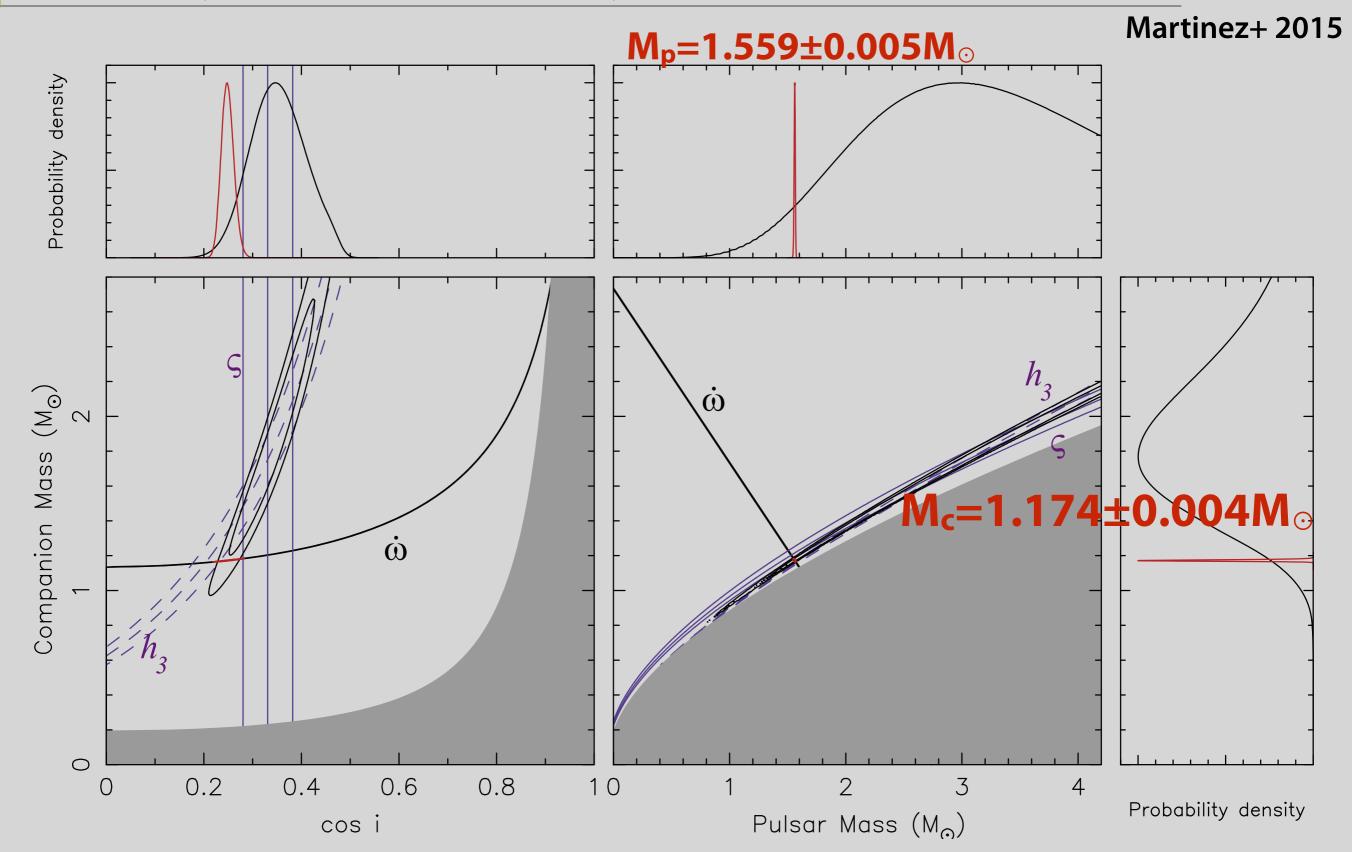
How about low-mass one?

Double NSs

Özel & Freie 2016



First asymmetric DNS system

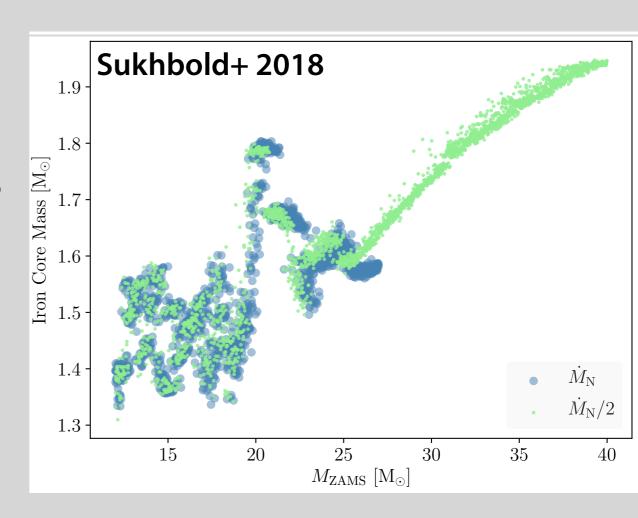


A low-mass NS

* $M_{NS}=1.174M_{\odot}!$ (NB, it's gravitational mass, baryonic mass is ~1.28 M_{\odot})

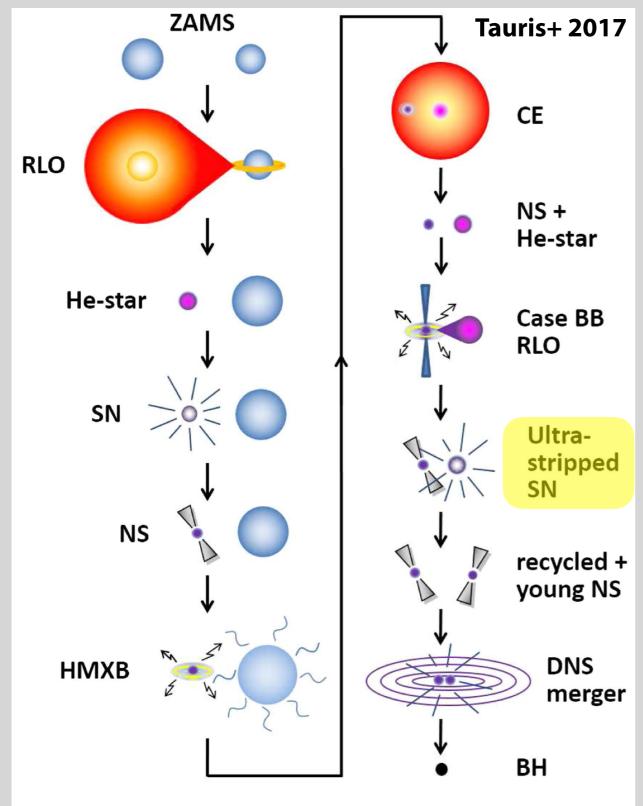
- * Is it a white dwarf? Maybe no
 - a large eccentricity (e=0.112) is difficult to explain by slow evolution into a WD

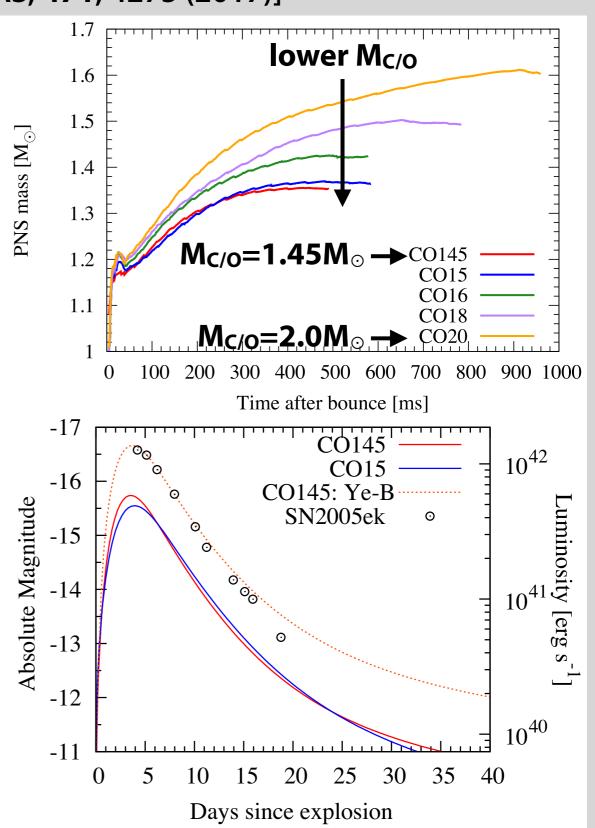
- * How to make it?
 - a small iron core of massive star? (typically M_{Fe}~1.4–1.8M_☉)



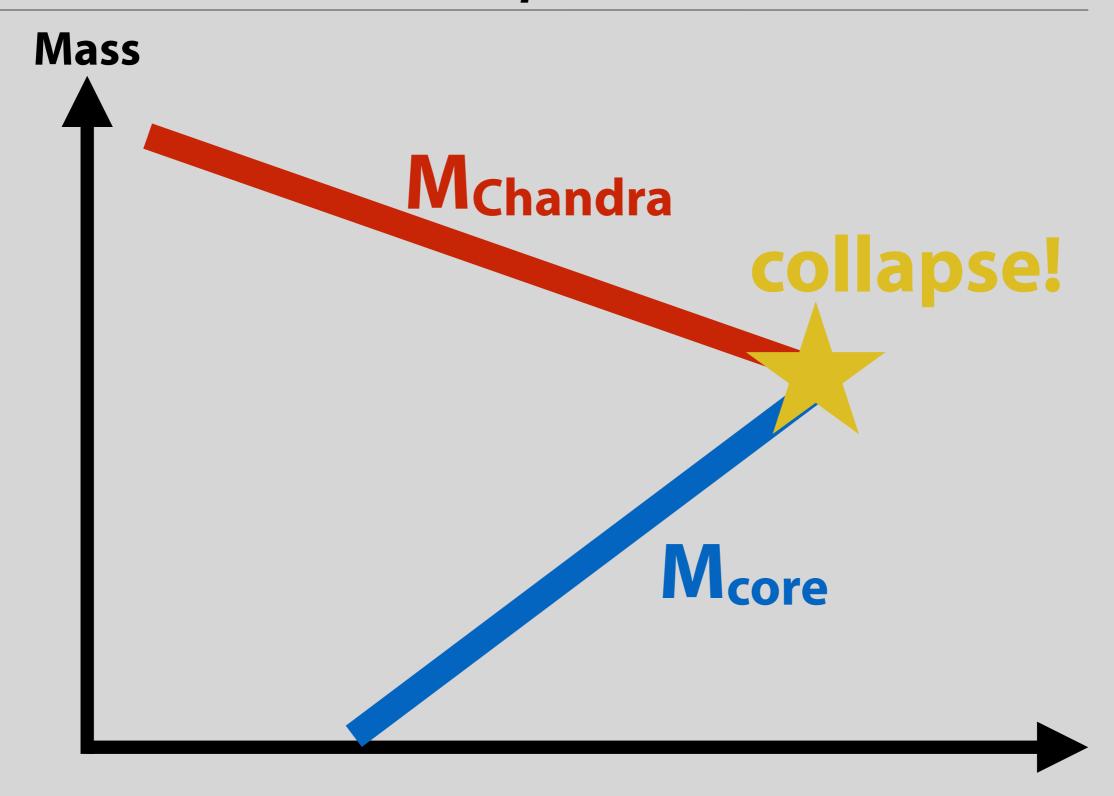
A path toward a low mass NS?: Ultra-stripped SN

[Suwa+, MNRAS, 454, 3073 (2015); Yoshida+, MNRAS, 471, 4275 (2017)]





When does a core collapse?



Time till collapse

Modified Chandrasekhar mass

* Chandrasekhar mass without temperature correction

$$M_{\text{Ch0}}(Y_e) = 1.46 M_{\odot} \left(\frac{Y_e}{0.5}\right)^2$$

* Chandrasekhar mass with temperature correction

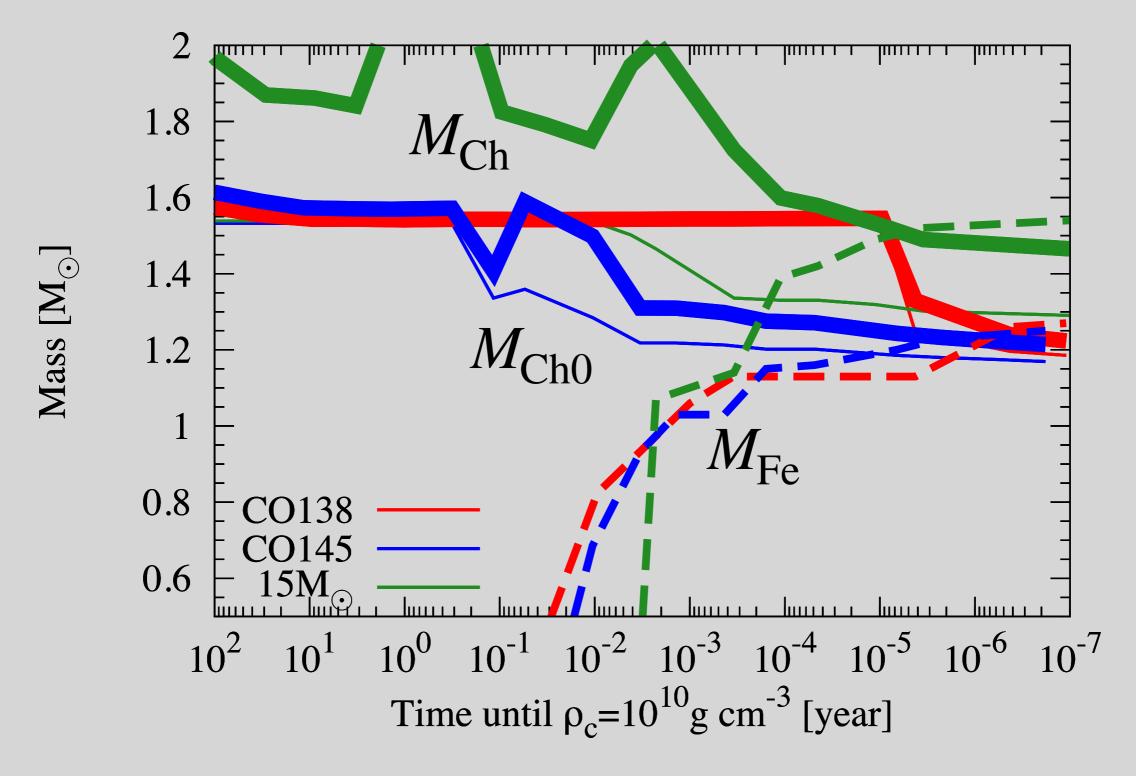
$$M_{\text{Ch}}(T) = M_{\text{Ch0}}(Y_e) \left[1 + \left(\frac{s_e}{\pi Y_e} \right)^2 \right]$$
 $s_e = 0.5 \rho_{10}^{-1/3} (Y_e/0.42)^{2/3} T_{\text{MeV}}$

Baron+ 1990; Timmes+ 1996

* To make a small core, low Ye and low entropy are necessary

Mch VS. Mcore

[Suwa, Yoshida, Shibata, Umeda, Takahashi, MNRAS, 481, 3305 (2018)]



Explosion simulations and NS masses

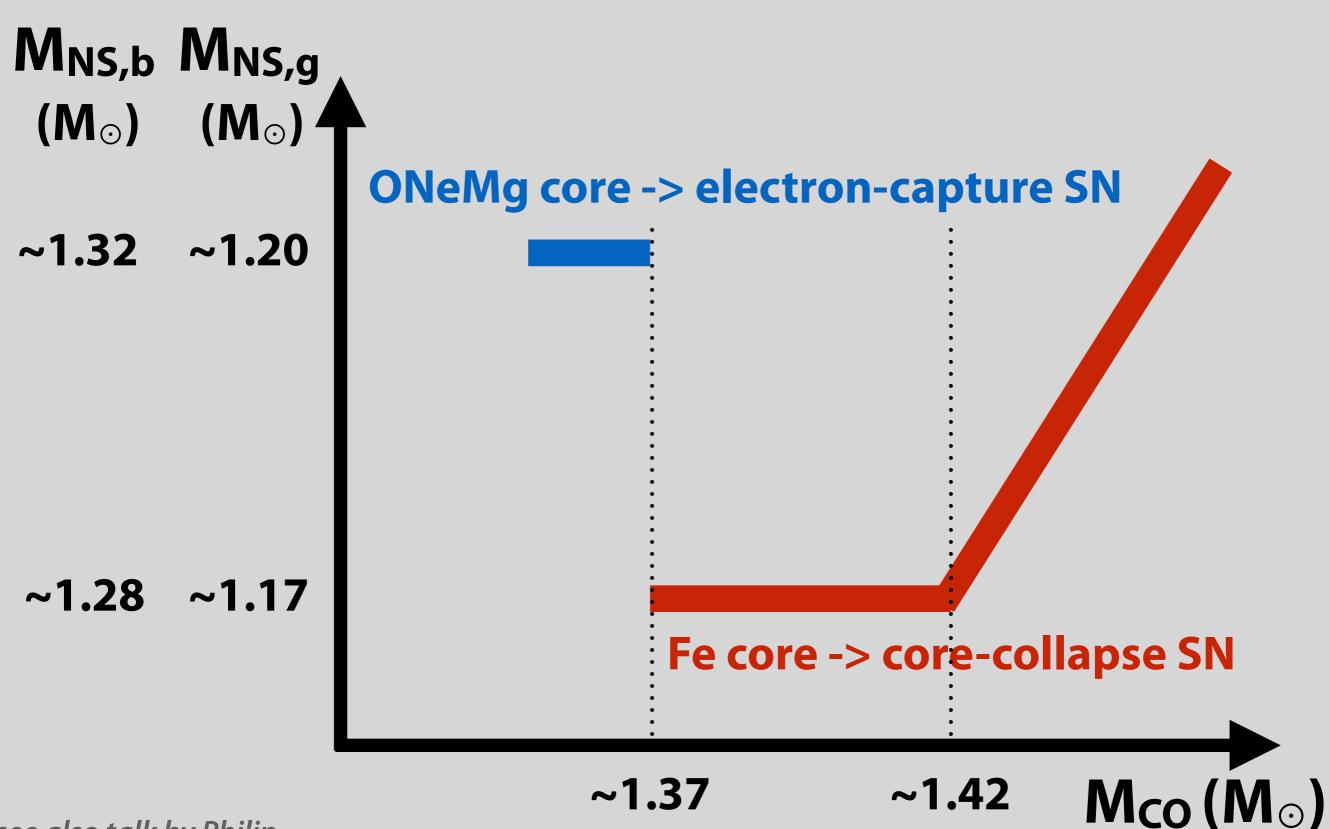
Neutrino-radiation hydro. sim

Model	$M_{CO}(M_{\odot})$	M _{ZAMS} (M _☉)	M _{NS,b} (M _☉)	$M_{NS,g}$ (M_{\odot})
CO137	1.37	9.35	1.289	1.174
CO138	1.38	9.4	1.296	1.179
CO139	1.39	9.45	1.302	1.184
CO140	1.4	9.5	1.298	1.181
CO142	1.42	9.6	1.287	1.172
CO144	1.44	9.7	1.319	1.198
CO145	1.45	9.75	1.376	1.245

 $M_{NS,b}-M_{NS,g}=0.084M_{\odot}(M_{NS,g}/M_{\odot})^{2}$

(Lattimer & Prakash 2001)

Discussion



see also talk by Philip

Summary

* A low-mass NS of M_{NS,g}=1.174M_☉ was found

* Q: Is it possible to make such a low-mass NS with standard modeling of SN?

- * A: Yes, it is.
 - **■** The minimum mass is $\sim 1.17 M_{\odot}$.
 - If a new observation finds even lower mass NS, we cannot make it. Something wrong.